





An MTU Aero Engines Company

There is good news for the hydraulic fracturing industry because Vericor is bringing their rugged and military-proven gas turbines to the Oil and Gas market.

With twice the horsepower of standard diesel engines at a fraction of the size, you can decrease the number of rigs and the footprint of your spread. Reduce emissions, eliminate trucking diesel, and save money by running on 100% well-head gas. In addition, Vericor's technology is making improvements in various field applications, like portable electric power.

If you are ready to learn how Vericor can help you succeed, go to www.vericor.com.

1&GASIOURI

International Petroleum News and Technology www.ogj.com

Sept. 19, 2016 | Volume 114.9b

6 NEWSLETTER

12 LETTERS / CALENDAR

14 JOURNALLY SPEAKING

<mark>16</mark> editorial

26 Advertisers' index

STATISTICS

30 MARKET CONNECTION

GENERAL INTEREST



18 Groups troubled over halted work on part of Dakota Access pipeline

Nick Snow

The Obama administration's withdrawal of a permit for construction of the Dakota Access crude oil pipeline when work was already under way is both unprecedented and deeply troubling, the presidents of the American Petroleum Institute and North America's Building Trades Unions said.

18 EIA counts 5,000 DUC wells in major US producing regions
Matt Zborowski

- **19** Southeast Asia energy security is long-term concern, House panel told
- 20 WATCHING GOVERNMENT Why marginal wells matter
- **20** US officials report progress in developing gas off Israel, Cyprus Nick Snow
- **21** IEA: Oil outlook darkened by demand growth slump, production rise
- **22** EOG, Yates to merge in \$2.5-billion deal Matt Zborowski

- **22** Anadarko to buy FMOG's deepwater gulf assets for \$2 billion Matt Zborowski
- **23** EIA: North American refiners less profitable than global average
- **24** LyondellBasell's La Porte complex due HDPE plant Robert Brelsford
- **24** Unipetrol wraps cracker repairs at Litvinov petchem complex Robert Brelsford
- **25** Staatsolie wraps Suriname refinery expansion
- 25 EDITOR'S PERSPECTIVE Producer hostilities cloud prospects for oil-supply accord



COVER

Polish natural gas transmission system operator Gaz System SA hired T.D. Williamson to relocate an 1,115-ft section of 16-in. OD high-pressure pipeline located on a construction site near Warsaw. TDW applied stopple-train technology through a single pipeline opening. TDW also built and tied in a temporary 6-in. pipeline to continue to supply gas to nearby residential customers while the relocation project was under way. Photo from T.D. Williamson.

people powered

أرامكو السعودية saudi aramco

The power of our resources means nothing without the energy of our people. Their focus and expertise make our energy more dependable, more sustainable, and more useful.

We are seeking experienced petroleum engineers to join our team.

Apply now.

www.aramco.jobs/ogj



where energy is opportunity

ADVERTISING SALES

Mike Moss, (713) 963-6221, mikem@pennwell.com
Mike McManus, (713)-963-6254, mmcmanus@pennwell.com
Stan Terry, (713) 963-6208, stant@pennwell.com
Grace Jordan, (713) 963-6291, gracej@pennwell.com

Australia / New Zealand

Mike Twiss, Miklin Business Services, Unit 15, 3 Benjamin Way, Rockingham, Western Australia 6168; Tel +61 8 9529 4466, Fax +61 8 9529 4488 Email: miklinbusiness@bigpond.com

Brazil / South America

Jim Klingele, (713) 963-6214, jimk@pennwell.com 1455 West Loop South, Suite 400, Houston, TX 77027

Stan Terry, (713) 963-6208, stant@pennwell.com

France / Belgium / Spain / Portugal / Southern Switzerland / Monaco

Stefy Picoitti Thompson, Tel: +33(0)4 94 70 82 63; Cell: +33(0)6 21 23 67 02, stefaniat@pennwell.com.

Germany / Austria / Northern Switzerland / Eastern Europe / Russia / Former Soviet Union

Sicking Industrial Marketing, Kurt-Schumacher-Str. 16, 59872, Freienohl, Germany. Tel: 49(0)2903.3385.70, Fax: 49(0)2903.3385.82; É-mail: wilhelms@pennwell. com; www.sicking.de http://www.sicking.de Andreas Sicking

Ferruccio Silvera, Viale Monza, 24 20127 Milano Italy; Tel:+02.28.46 716; E-mail: info@silvera.it

e.x.press sales division, ICS Convention Design Inc. 6F, Chiyoda Bldg., 1-5-18 Sarugakucho, Chiyoda-ku, Tokyo 101-8449, Japan, Tel: +81.3.3219.3641, Fax: 81.3.3219.3628, Masaki Mori, E-mail: Masaki.Mori@ ex-press.jp

China / Korea / Singapore / Asia-Pacific

Michael Yee, 19 Tanglin Road #05-20, Tanglin Shopping Center, Singapore 247909, Republic of Singapore; Tel: 65 9616.8080, Fax: 65.6734.0655; E-mail: yfyee@singnet.

United Kingdom / Scandinavia / Denmark / The Netherlands / Middle East

Graham Hoyle, 10 Springfield Close, Cross, Axbridge, Somerset BS26 2FE, Phone: +44 1934 733871 Mobile: +44 7927 889916, grahamh@pennwell.com or ghms@ btinternet.com

West Africa

Dele Olaoye, Flat 8, 3rd Floor, Oluwatobi House, 71 Allen Ave., Ikeja Lagos, Nigeria; Tel: +234 805 687 2630; Tel: +234 802 223 2864; E-mail: dele.olaoye@q-she.com

OGJ Reprints

Rhonda Brown, Foster Printing Co., Reprint Marketing Manager; 866.879.9144 ext 194, Fax: 219.561.2023; 4295 Ohio Street, Michigan City, IN 46360; rhondab@fosterprinting.com. www.fosterprinting.com

Custom Publishing

Roy Markum, Vice-President/Custom Publishing, roym@ pennwell.com, Phone: 713-963-6220, Fax: 713-963-6228

Marketing Solutions

For assistance with marketing strategy or ad creation, please contact PennWell Marketing Solutions VICE PRESIDENT — Paul Andrews (240) 595-2352 pandrews@pennwell.com

PennWell

1455 West Loop South, Suite 400, Houston, TX 77027 www.ogj.com



In Houston

Publisher Jim Klingele, jimk@pennwell.com

Editor Bob Tippee, bobt@ogjonline.com **Managing Editor-News** Steven Poruban, stevenp@ogjonline.com

Managing Editor-Technology Christopher E. Smith, chriss@ogjonline.com

Exploration Editor Tayvis Dunnahoe, tayvisd@ogjonline.com Upstream Technology Editor Paula Dittrick,

paulad@ogjonline.com

Downstream Technology Editor Robert Brelsford, rbrelsford@ogionline.com

Senior Editor-Economics Conglin Xu, conglinx@ogjonline.com

Assistant Editor Matt Zborowski, matthewz@ogjonline.com

Special Correspondent Alan Petzet, alanp@ogjonline.com

Editorial Assistant Vannetta Dibbles,

vannettad@ogjonline.com

In Tulsa

Statistics Editor Laura Bell, laurab@ogjonline.com

Senior Art Director Michelle Gourd, michelleg@pennwell.com

Art Director Clark Bell, clarkb@pennwell.com

Senior Illustrators Mike Reeder, Chris Hipp, Dan Rodd

Production Director Charlie Cole **Production Manager** Shirley Gamboa Ad Services Manager Marcella Hanson

In Washington

Washington Editor Nick Snow, nicks@pennwell.com Tel 703.533.1552

Editorial Advisory Board

Pat Dennler Motiva Enterprises LLC, Port Arthur, Tex.

Doug Elliot Bechtel Hydrocarbon Technology
Solutions/IPSI (Advisor), Houston

Fernando Feitosa de Oliveira Pasadena Refining System Inc., Pasadena, Tex.

Andy Flower Independent Consultant,

Caterham, UK

Michelle Michot Foss Bureau of Economic Geology's Center for Energy Economics, The University of Texas (Houston)

Michael Lynch Strategic Energy & Economic

Research Inc., Amherst, Mass.

Tom Miesner Pipeline Knowledge & Development, Houston

Ralph Neumann Badger Midstream Energy LP Kent F. Perry RPSEA, Houston

Ignacio Quintero Chevron Pipe Line Co., Houston John A. Sheffield John M. Campbell & Co.,

Lechlade, UK

Andrew J. Slaughter Deloitte Services LP, Houston John Thorogood Drilling Global Consultant LLP, Insch, Scotland

Steven Tobias Hess Corp., Houston Shree Vikas ConocoPhillips Co., Houston Clark White Targa Resources Inc., Houston Colin Woodward Woodward International Ltd., Durham, UK

Editorial Offices

Oil & Gas Journal 1455 West Loop South, Suite 400, Houston, TX 77027 Tel 713.621.9720; Fax 713.963.6285 www.ogjonline.com

P.C. Lauinger, 1900-1988 Corporate Officers
Chairman, Robert F. Biolchini Vice Chairman, Frank T. Lauinger

President and Chief Executive Officer Mark C. Wilmoth

Executive Vice President, Corporate Development and Strategy, Jayne

A. Gilsinger Senior Vice President, Finance and

Chief Financial Officer, Brian Conway Vice-President/Group Publishing Director Paul Westervelt, pwestervelt@pennwell.com

Vice-President/Custom Publishing Roy Markum, rovm@pennwell.com

Subscriber Service

P.O. Box 2002, Tulsa OK 74101 Tel 1.800.633.1656; 918.831.9423; Fax 918.831.9482 ogjsub@pennwell.com

Circulation Manager Jesse Fyler, iessef@pennwell.com

Custom Article Reprints

Reprint Marketing Manager, Rhonda Brown, Foster Printing Co. Tel 866-879-9144 (ext. 194); Fax 219-561-2023 web site www.marketingreprints.com

PennWell Corporate Headquarters

1421 S. Sheridan Rd., Tulsa, OK 74112







Member Alliance for Audited Media & American business Media

Oil & Gas Journal® (ISSN 1944-9151), is a registered trademark. ®PennWell Corporation 2016. All rights reserved. Reproduction in whole or in part without permission is prohibited. Permission, however, is granted for employees of corporations licensed under the Annual Authorization Service offered by the Copyright Clearance Center Inc. (CCC), 222 Rosewood Drive, Danvers, Mass. 01923, or by calling CCC's Customer Relations Department at 978-750-8400 prior to copying. We make portions of our subscriber list available to carefully screened companies that offer products and services that may be important for your work. If you do not want to receive those offers and/or information via direct mail, please let us know by contacting us at List Services Oil & Gas Journal, 1421 S. Sheridan Rd., Tulsa, OK, 74112.



International News for oil and gas professionals

For up-to-the-minute news, visit www.ogjonline.com

GENERAL INTEREST QUICK TAKES

Argentina, UK to seek Falklands oil accord

The governments of Argentina and the UK have agreed to work toward removal of restrictions on oil and gas work offshore the Falkland Islands. As part of its longstanding claim to sovereignty over the islands, the South American country in 2010 imposed restrictions on movements of ships between it, the Falklands—which it calls the Malvinas—and other islands in the South Atlantic (OGJ Online, Feb. 17, 2010).

The Argentine government, under former President Cristina Fernandez de Kirchner, objected to offshore exploration then reviving under auspices of the government of what the UK considers one of its self-governing offshore territories.

Among results of drilling during that period was the discovery by Rockhopper Exploration PLC of Sea Lion oil field, which is under development (OGJ Online, Sept. 14, 2011). Argentina and the UK fought a 74-day war over the Falklands in 1982 and didn't reestablish diplomatic relations until 1990.

Mauricio Macri, who replaced Fernandez de Kirchner as president last December, has moved to improve relations with the UK. He met with British Foreign Office Minister Alan Duncan during a series of high-level meetings in Buenos Aires this month that yielded an agreement on travel and other issues related to the Falklands and that included the statement about working toward lifting restrictions on oil and gas activity.

In a visit to London before those meetings, Argentine Foreign Minister Susana Malcorra said her government would be willing to pursue joint exploration in the Falklands.

Total exercises preemption rights in Barnett JV

Total E&P USA said it is exercising its preemption right to acquire Chesapeake Energy Corp.'s 75% interest in the jointly held Barnett shale operating properties near Fort Worth. Total already owns the remaining 25% and will become the operator.

Properties include 215,000 net developed and undeveloped acres and 65,000 boe/d in production. Chesapeake of Oklahoma City previously announced its plans to exit the Barnett (OGJ Online, Aug. 22, 2016).

Drilling for new gas wells has diminished in the Barnett shale in recent years. Baker Hughes Inc. reported 4 rigs drilling in the Barnett during August.

Total said the preemption and associated transactions are subject to numerous conditions, including third-party consents. Closing is expected in the fourth quarter.

Chesapeake will pay \$334 million to Williams, the gatherer and processor of 80% of the gas from the Barnett shale properties. Chesapeake is terminating its gathering agreement.

Total will supplement Chesapeake's payment with \$420 million to Williams for a fully restructured, competitive gasgathering agreement.

In addition, Total will pay \$138 million to be released from three midstream capacity reservation contracts.

Total also holds a 25% interest in the Chesapeake-operated Utica shale joint venture in Ohio. In the Gulf of Mexico, Total holds a 17% interest in Tahiti field and a 33.3% interest in Chinook field. Additionally, Total and Cobalt International Energy plan to explore for oil in the deepwater Gulf of Mexico.

Charger Shale Oil JV targets Permian basin

Charger Shale Oil Co. LLC, Midland, Tex., and funds managed by Oaktree Capital Management LP, Los Angeles, have formed a joint venture targeting 100 horizontal well locations across multiple horizons in the Permian basin.

Before Oaktree's pledge of \$600 million in an initial equity commitment a "runway commitment" of a further \$300 million, Charger had secured more than 40,000 acres in the Delaware basin with capital from managers and other investors. The company has closed on the initial acreage and plans to expand development to more than 85,000 acres.

Charger's leaders are former key executives of Tall City Exploration (TCE), which acquired and developed more than 34,500 acres and held a further 48,000 prospective acres. TCE sold those properties for \$1.2 billion in two transactions in 2014 and 2015.

Joseph Magoto, former president of TCE, is chief executive officer and president of Charger. He said Charger's goal is to assemble more than 100,000 acres and prove 1,500 locations.

Oklahoma, EPA shutting down 32 disposal wells

Oklahoma state and US Environmental Protection Agency regulators said 32 disposal wells in northeastern Oklahoma must shut down following the discovery of a fault line believed to have caused a 5.3-magnitude earthquake on Sept. 3.

Oil & Gas Journal



Collaborate. Innovate. Deliver.

You need a reason to trust us? We have over 4,000.

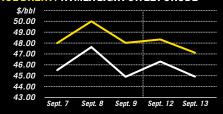
When it comes to plant engineering, trust the industry leaders. Linde's cutting-edge technologies and proven process know-how make us your perfect partner in all sectors of industry: from crude oil, natural gas extraction and refining to chemical and metal processing.

Discover more about how we support your success a

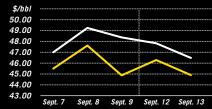
www.linde-engineering.com



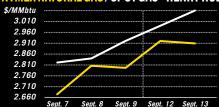
ICE BRENT / NYMEX LIGHT SWEET CRUDE



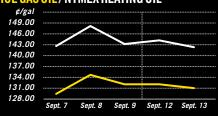
WTI CUSHING/BRENT SPOT



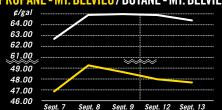
NYMEX NATURAL GAS/SPOT GAS - HENRY HUB



ICE GAS OIL / NYMEX HEATING OIL



PROPANE - MT. BELVIEU / BUTANE - MT. BELVIEU



NYMEX GASOLINE (RBOB)2/NY SPOT GASOLINE3



 $^1\mathrm{Not}$ available $^2\mathrm{Reformulated}$ gasoline blendstock for oxygen blending $^3\mathrm{Nonoxygenated}$ regular unleaded

US INDUSTRY SCOREBOARD — 9/19

Latest week 9/2 Product supplied, 1,00	4 wk.	4 wk. avg.	Change,	YTD	YTD avg.	Change,
	average	year ago¹	%	average ¹	year ago¹	%
Motor gasoline Distillate Jet fuel Residual Other products TOTAL PRODUCT SUPPLIED Supply, 1,000 b/d	9,632	9,337	3.2	9,462	9,146	3.5
	3,701	3,706	(0.1)	3,748	3,927	(4.6)
	1,755	1,655	6.0	1,630	1,568	4.0
	319	237	34.6	304	210	44.8
	5,300	5,282	0.3	4,978	4,886	1.9
	20,707	20,217	2.4	20,122	19,737	2.0
Crude production NGL production ² Crude imports Product imports Other supply ^{2 3} TOTAL SUPPLY Net product imports	8,523 3,599 8,205 2,213 2,444 24,984 (1,699)	9,260 3,252 7,638 2,173 2,384 24,707 (1,569)	(8.0) 10.7 7.4 1.8 2.5 1.1	8,831 3,447 7,942 2,176 2,206 24,602 (1,720)	9,387 3,146 7,320 2,109 2,334 24,296 (1,556)	(5.9) 9.6 8.5 3.2 (5.5) 1.3
Refining, 1,000 b/d Crude runs to stills Input to crude stills % utilization	16,772	16,627	0.9	16,273	16,197	0.5
	17,088	16,922	1.0	16,504	16,437	0.4
	93.1	93.7	—	90.4	91.4	—

Latest week 9/2 Stocks, 1,000 bbl	Latest week	Previous week¹	Change	Same week year ago¹	Change	Change, %
Crude oil	511,357	525,870	(14,513)	457,998	53,359	11.7
Motor gasoline	227,793	232,004	(4,211)	214,547	13,246	6.2
Distillate	158,135	154,753	3,382	150,903	7,232	4.8
Jet fuel-kerosine	41,841	41,034	807	42,715	(874)	(2.0)
Residual	39,586	40,026	(440)	38,612	974	2.5
Stock cover (days) ⁴		C	hange, %	C	hange, %	
Crude	30.5	31.5	(3.2)	27.8	9.7	
Motor gasoline	23.7	24.0	(1.3)	23.0	3.0	
Distillate	42.7	41.1	3.9	40.7	4.9	
Propane	105.3	116.2	(9.4)	91.7	14.8	
Futures prices ⁵ 9/9			Change		Change (Change,%
Light sweet crude (\$/bbl)	45.96	45.13	0.83	46.73	(0.77)	(1.6)
Natural gas, \$/MMbtu	2.75	2.83	(0.08)	2.68	0.06	2.4

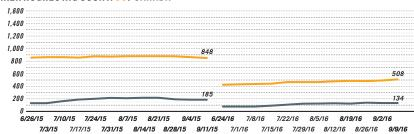
¹Based on revised figures. ²OGJ estimates. ³Includes other liquids, refinery processing gain, and unaccounted for crude oil. ⁴Stocks divided by average daily product supplied for the prior 4 weeks. ⁵Weekly average of daily closing futures prices. Source: Energy Information Administration, Wall Street Journal

BAKER HUGHES INTERNATIONAL RIG COUNT: TOTAL WORLD / TOTAL ONSHORE / TOTAL OFFSHORE



Note: Monthly average count

BAKER HUGHES RIG COUNT: US / CANADA



Note: End of week average count

The newly discovered fault is near the town of Pawnee, farther east than most previous Oklahoma earthquake activity. The fault has yet to be named.

Jim Marlatt with the oil and gas division of the Oklahoma Corporation Commission said the latest action means wastewater being injected in the area will be reduced to 35,000 b/d from 75,000 b/d. OGJ

EXPLORATION & DEVELOPMENT QUICK TAKES

Oil Search, ExxonMobil farm into CNOOC permits

Oil Search Ltd., of Sydney and Port Moresby, has refocused its attention offshore in the Gulf of Papua in a bid to explore areas with potential to support the company's expanding LNG portfolio. Its Papua New Guinea LNG (PNG LNG) joint-venture partner, ExxonMobil Corp., also has joined the project.

Oil Search has entered agreements with CNOOC Ltd. subsidiary Gini Energy Ltd. to acquire 40% interest in each of two deepwater exploration permits 150 km south of Papua New Guinea's capital of Port Moresby. Gini previously had 100% interest in each.

The two contiguous permits, PPL 374 and PPL 375, have a combined area of just fewer than 25,000 sq km. Water depths range 1,000-2,500 m.

ExxonMobil also will acquire 40% interest in the two permits, leaving Gini in possession of 20% share.

Oil Search Managing Director Peter Botten noted that the company undertook a comprehensive study of exploration opportunities in Papua New Guinea during 2015-16. This work identified the Papuan Gulf as an area of high gas potential. Several leads and prospects with the possibility of holding multitrillions of cubic feet of gas have already been identified in the two permits.

Botten acknowledged ExxonMobil's expertise in deepwater exploration and production as a major plus for the coming exploration venture. It is also the first time that Oil Search has worked with CNOOC.

It is not the first time that Oil Search has ventured into the gulf, although the earlier forays were in relatively shallow water. The last program took place several years ago in partnership with Total SA and resulted in the uncommercial Flinders and Hagana gas discoveries about 150 km east of Daru and the Fly River Delta

The relatively close proximity of the new farm-in permits to the existing PNG LNG Project and proposed Papua LNG Project production plants at Caution Bay 20 km northwest of Port Moresby will be a bonus for development if the exploration program is a successful.

Arctic coalition: Keep Alaska sales in next OCS program

A coalition of 20 Alaskan and national organizations formally launched a campaign urging the US Department of the Interior to keep two oil and gas lease sales offshore Alaska in the next 5-year US Outer Continental Shelf resource management plan.

The effort—which is being led by the Independent Petroleum Association of America and the Alaska Oil & Gas Association—included a full-page advertisement in several major newspapers in which former US Sec. of Defense William S. Cohen and 19 other former US military officers said omitting the sales would harm the nation's ability to protect its interests and promote cooperation in the Far North.

The Wilderness Society and other Alaska OCS leasing opponents have argued that the oil industry's reduction of operations in the state in response to depressed crude-oil prices shows reduced interest is untrue, said Jeff Eshelman, IPAA senior vice-president for operations and public affairs.

"The oil and gas industry's impact on the economy of the Alaska is well known. What is less well understood is the crucial role it plays in supporting homeland security in the Arctic, so this is a theme that [the campaign] will really emphasize," Eshelman said.

"The breadth of Alaskan organizations which have come together, 16 in total, demonstrates the importance of this issue to our state," AOGA Pres. Kara Moriarty said. "Despite repeated claims to the contrary by environmental groups, Alaskans overwhelmingly support oil and gas development.

"Without the lease-sale option, there is simply no prospect of future investment in the infrastructure which we need," Moriarty said. "I can't stress this enough: Taking lease sales off the table now sends a clear message that the federal government is hanging a 'closed for business' sign on our state, at a time when we are already facing huge budgetary challenges."

Other members of the coalition, the Arctic Energy Center, include the National Ocean Industries Association, the International Association of Geophysical Contractors, the Arctic Slope Regional Corp., and other Alaskan business, labor, and consumer organizations.

A draft of the proposed 2017-22 OCS plan, which DOI released in March, included a 2020 lease sale in the Beaufort Sea and one in the Chukchi Sea in 2022. Oil and gas trade associations and other groups called on the US Bureau of Ocean Energy Management to not remove or modify the lease sales as the comment period for the next 5-year plan closed.

JV gets license for Caspian structure

Central Oil & Gas Co., a joint venture of Lukoil, Gazprom, and KazMunayGas, has received a subsoil use license for the Tsentralnaya structure in the Caspian Sea offshore Russia.

The JV tested light, sweet oil at what it said were commercial rates in the Tsentralnaya-1 exploration well on the structure in 2008 (OGJ Online, June 24, 2008).

The well went to 4,227 m TD in 456 m of water. It's 150 km east of Makhachkala, Dagestan, and a similar distance west of Aktau, Kazakhstan.

The new license has a 27-year term, including a 7-year exploration phase.

Russia's government granted the license under an agreement with the Kazakh government on delineation of the northern Caspian.

Eni, Novatek ink contract for blocks off Montenegro

Italian multinational firm Eni SPA and Russian gas producer OAO Novatek have signed a concession contract with the Montenegrin government for the exploration of four offshore blocks.

Eni will become operator with 50% interest in exploration licenses 4118-4, 4118-5, 4118-9 and 4118-10, and Novatek will hold the other 50%. The blocks collectively cover 1,228 sq km.

The firms jointly submitted their bid for the blocks in 2014 as part of Montenegro's First International Competitive Bid Round. 06J

DRILLING & PRODUCTION QUICK TAKES

CAODC slashes Canadian drilling outlook

The Canadian Association of Oilwell Drilling Contractors has slashed its forecast for 2016 oil and gas drilling from the already pessimistic projection it published last November.

"The oil and gas services industry is facing the most difficult economic time in a generation," CAODC Pres. Mark Scholz said in a statement. "In fact, 2016 will be the worst year in our recorded drilling activity history."

CAODC records begin in 1977.

The association now projects 3,562 wells drilled this year vs. 4,728 in the earlier forecast, 40,252 operating days vs. 56,260 earlier, and a fourth-quarter rig count of 140 vs. 204 earlier.

It cut its estimate of land rigs for which contracts are expected to 671 from 758.

CAODC expects drilling employment this year to be down 69% (34,560 jobs) from the 2014 level. It earlier expected the decline to be 57% (28,485 jobs).

Scholz said regulations and fiscal policies are aggravating problems of a market depressed by low oil prices.

"The introduction of new carbon taxes and higher corporate taxes in Alberta, compounded with federal delays on new pipelines and LNG approvals, are creating significant investment uncertainty in Canada," he said.

Egypt's Nooros field gas output reaches 700 MMcfd

Production has reached 700 MMcfd of natural gas, or 128,000 boe/d, from Nooros field of the Abu Madi West concession in the Nile Delta, reported partners Eni SPA and BP PLC.

The output benchmark comes just 13 months after the discovery and follows drilling of the Nidoco North 1X exploration well and the Nidoco North West 4 development well.

Later this month, the Nidoco W-2 exploration well is expected to spud to test a western segment of the field. Another exploration well, the BSW-1 (Barakish), was spudded in April to test an analogous but separate reservoir north of Noroos (OGJ Online, June 9, 2016).

Development wells, including the Nidoco North West 5 well spudded on May 7, are expected to increase production over the course of 2016. By spring of 2017, production capacity is expected to reach 160,000 boe/d.

Gas and condensate produced from Nooros are sent to Abu

Madi's treatment system, 25 km from the discovery.

Eni through its subsidiary IEOC holds 75% interest in Abu Madi West, and BP holds the remaining 25%. Nooros is operated by Belayim Petroleum Co. (Petrobel), a joint venture of IEOC and state partner Egyptian General Petroleum Corp.

Eni says production costs from Nooros are among the lowest in its portfolio because of "the mature operating environment and the conventional nature of the project."

More Weizhou oil wells start flow in S. China Sea

CNOOC Ltd. has brought the Weizhou 6-9/6-10 comprehensive adjustment project on stream. The oil field is in the Beibu Gulf in the South China Sea in 35 m of water.

The latest adjustment project includes one wellhead platform. One well produces 850 b/d. The adjustment project is expected to reach production of 3,800 b/d in 2018.

CNOOC operates Weizhou with 100% interest. The development of a series of fields is being brought on stream in stages.

CNOOC started production from Weizhou 6-12 oil field in 2013. Two development wells were drilled from a wellhead platform in about 29 m of water (OGJ Online, Mar. 27, 2013).

Ophir starts gas flow in central Kalimantan

Ophir Energy PLC, London, has started production from Kerendan natural gas field in central Kalimantan, Indonesia.

The region's first commercial hydrocarbon production began at 3-5 MMscfd, flowing to a 155-Mw power plant 3 km away being commissioned by Indonesian National Power Co. After commissioning of the plant, Kerendan output will be 5 MMscfd, restricted by nearby power needs.

Gas output will increase to 20 MMscfd after completion of a transmission line to Tanjung later this year.

Ophir said 122 bcf of Kerandan gas is covered by an existing sales agreement. It estimates the field has a contingent resource of 458 bcf gross not covered by contract.

The company holds 70% operated interest in the Bangkanai production-sharing contract (PSC) encompassing the field. PT Saka Bangkanai Kalimantan holds 30% equity interest.

Ophir also holds interests in nearby the nearby Northeast and West Bangkanai PSC areas, which it says have structures analogous to Kerendan.

PROCESSING QUICK TAKES

SOCAR wraps planned maintenance at Baku refinery

State Oil Co. of Azerbaijan Republic (SOCAR) has resumed operations following more than a month of scheduled maintenance at its Heydar Aliyev, formerly New Baku, refinery at Baku in Azerbaijan.

Part of SOCAR's ongoing modernization and expansion program for Heydar Aliyev, the planned turnaround, which began in early August, included a series of routine maintenance and repair works as well as equipment installations and upgrades at the refinery's No. 21 primary processing unit, No. 31 catalytic

reformer, No. 43 coker, and No. 55 catalytic cracker, SOCAR said.

All units taken offline during the maintenance period have been restarted, with the refinery resuming normal output as of Sept. 14, SOCAR said.

Due to be completed in stages through 2019-20, the Heydar Aliyev modernization and upgrading program will expand the refinery's crude processing capacity to about 7.5 million tonnes/year from its current 6 million-tpy capacity, resulting in 100% production of fuels that meet Euro-5 quality standards as well as high-quality raw feedstock to be transported via pipeline to an associated ethylene and polyethylene plant operated by SOCAR subsidiary Azerikimya Production Union (OGJ Online, Mar. 16, 2016).

The refinery revamp follows the Jan. 1, 2015, shutdown and subsequent merger of processing activities at SOCAR's Azerneftyag refinery with those of the nearby Heydar Aliyev refinery as part of the company's plan to eliminate economically inefficient production activities and management structures associated with the operation of two separate refineries (OGJ Online, Dec. 29, 2014).

SOCAR also has advanced its previously announced plan to add a 400,000-tpy grassroots bitumen plant as part of the Heydar Aliyev refinery overhaul (OGJ Online, Sept. 18, 2015).

In early August, Austria-based Porner Ingenieur GMBH began preliminary activities for construction of the bitumen plant, which will be the first unit under the refinery modernization program to be commissioned, SOCAR said.

The new bitumen plant is scheduled for startup in mid-2018, the company said.

Irving closes Whitegate refinery purchase

Irving Oil Ltd., Saint John, NB, has closed its purchase of the 71,000-b/d Whitegate refinery near Cork, Ireland, from Phillips 66 (OGJ Online, Aug. 3, 2016).

Irving said it plans to continue full operation of the refinery and maintain the existing workforce.

Whitegate is Ireland's only refinery.

Ineos lets contract for Chocolate Bayou LAO unit

Ineos Oligomers, a division of Ineos AG, Rolle, Switzerland, has let a contract to Jacobs Engineering Group Inc., Pasadena, Calif., to design and build a linear alpha olefin (LAO) unit at Ineos Olefins & Polymers USA's Chocolate Bayou petrochemical complex in Alvin, Tex.

Jacobs will provide engineering, procurement, and construction services for the 420,000-tonne/year unit based on Ineos Oligomers' proprietary and differentiated LAO technology, the service provider said.

Scheduled for startup in November 2018, the LAO unit comes as part of Ineos' plan to help meet rising demand for LAO in the US Gulf Coast (USGC) and abroad, Jacobs said.

A value of the contract was not disclosed.

The contract award follows Ineos' announcement in May

that it had taken final investment decision on the Chocolate Bayou LAO unit, which alongside the company's existing LAO units in Joffre, Alta., and Feluy, Belgium, will contribute to an aggressive expansion of its international LAO business (OGJ Online, May 17, 2016).

The LAO unit at Ineos' Chocolate Bayou site—which already houses two ethylene crackers and provides ready access to the USGC ethylene pipeline network—also will supply growing USGC polyethylene capacity, as well as provide feedstock to enable the company's long-term polyalphaolefin capacity growth to support demand for high-performance synthetic lubricants.

Ineos has yet to reveal how much it will spend to complete the Chocolate Bayou project.

TRANSPORTATION QUICK TAKES

Gazprom, Nogaholding to cooperate in LNG

Gazprom and Nogaholding of Bahrain have signed a memorandum of understanding to cooperate in liquefied natural gas.

Nogaholding is the investment and business development arm of Bahrain's National Oil and Gas Authority (NOGA).

In December, Nogaholding and NOGA signed project agreements for an LNG regasification terminal in the Hidd industrial area of Bahrain with a consortium of Teekay LNG Partners, Samsung C&T, and Gulf Investment Cooperation.

The terminal is to be owned and operated by Bahrain LNG WLL, a joint venture of Nogaholding 30% and the Teekay-Samsung-GIC group 70%. Initial capacity is to be 400 MMscfd. A doubling of capacity is possible.

The project will include a floating storage unit, offshore LNG receiving jetty and breakwater, an adjacent regas platform, pipelines from the platform to shore, an onshore receiving facility, and an onshore nitrogen production facility.

GS Engineering & Construction has the engineering, procurement, and construction contract.

Rio Grande LNG gets FTA export authorization

NextDecade LLC has received US Department of Energy authorization to export LNG from its proposed Rio Grande LNG liquefaction plant in Brownsville, Tex., to Free-Trade Agreement countries. DOE authorized export of 27 million tonnes/year (tpy) of LNG—equivalent to about 3.6 bcfd of natural gas—for a 30-year term subject to ongoing regulatory approvals.

NextDecade announced in November 2015 it had signed nonbinding agreements for the sale of 14 million tpy of LNG to customers in Asia and Europe. The company says it now has agreements in place for 30 million tpy.

NextDecade expects to receive US Federal Energy Regulatory Commission approval for Rio Grande LNG in 2017 with initial LNG exports shipping by yearend 2020.

CB&I is performing front-end engineering design and engineering, procurement, and construction of the project, which includes as many as six 4.5 million-tpy liquefaction trains (OGJ Online, May 14, 2015).

■ Denotes new listing or Eastern Section, a change in previously published information.

SEPTEMBER 2016

Iran International Petroleum Congress (IIPC), Tehran, web site: www. iranpetroleumcongress. com/ 19-21.

Oil & Gas Anti-Corruption Compliance Exchange, Houston, web site: oilgasanticorruption.com/ 20-21.

Center for Offshore Safety Forum, Houston, web site: www. centerforoffshoresafety. atce/2016/ 26-28. org/Events/2016%20

The CWC World LNG & tion, Dubai, web site: Gas Series: Asia Pacific www.spe.org/events/ Summit, Singapore, web site: asiapacific. cwclng.com/ 20-23.

2016 Deloitte Oil & Gas Tysons Corner, Va., Conference, Houston, web site: www2.deloitte.com/us/en/pages/ energy-and-resources/ events/oil-and-gasconference.html 21.

IADC Drilling HSE&T Europe Conference & Exhibition, Amsterdam, web site: www.iadc.org/ 3rd Annual Unconevent/euro-hset-2016/ 21-22.

SPE Liquids-Rich Basins Conference—North America, Midland, Tex., web site: 28-29. www.spe.org/events/ Irbc/2016/ 21-22.

International Conference on Petroleum Industry & Energy, Los Angeles, web site: www.waset.org/conference/2016/09/losangeles/ICPIE 22-23.

American Association of Petroleum Geologists Petrochemical Engi-2016 Annual Meeting, Lexington, Ky., web site: www.esaapgmtg. org/ **25-27.**

Corrosion Technology Week 2016, Houston, web site: ctw.nace.org/ 25-29.

Operational Excellence in Refining & Petrochemicals, Houston, web site: www.opexinrefiningandpetrochem. com 26-28.

SPE Annual Technical Conference & Exhibition (ATCE), Dubai, web site: www.spe.org/

COS%20Forum **20-21.** SPE Annual Technical Conference & Exhibicalendar/ 26-28.

> US-China Oil & Gas Industry Forum (OGIF), web site: www.cvent. com/d/hfgw6c 27-29.

Flexible & Cost Effective Well Site Facilities Onshore 2016, Houston, web site: www.facilities-designonshore.com 28-29.

ventional Production & Well Site Facilities Design, Onshore 2016, Houston, web site: www.facilities-designonshore.com/program/

Global Oil & Gas South East Europe & Mediterranean Conference, Athens, web site: www. oilgas-events.com/ Global-Oil-Gas-Black-Sea-Mediterranean-Conference/ 28-29.

International Conference on Petroleum & neering, London, web site: www.waset.org/ conference/2016/09/ london/ICPPE 29-30.

International Conference on Geophysics, Vancouver, web site: geophysics.conferenceseries.com/ 29-30.

OCTOBER 2016

ICOGPE 2016: 18th In- The 2016 API Tank. ternational Conference on Oil, Gas & Petrochemical Engineering, Barcelona, web site: www.waset.org/conference/2016/10/barce-Iona/ICOGPE 3-4.

SPE African Health, Safety, Security, Environment & Social Responsibility Conference & Exhibition. Accra, Ghana, web site: www.spe.org/ events/en/2016/ conference/16hsea/ homepage.html 4-6.

Kazakhstan International Oil & Gas Conference (KIOGE) 2016, Almaty, Kazakhstan, web site: kioge.kz/en/ conference/aboutconference 5-6.

USEA 9th Annual Energy Supply Forum, Washington, DC, web site: https://www.usea. org/event/usea-9thannual-energy-supplyforum 6.

International Conference on Geosciences. Orlando, web site: geosciences.conferenceseries.com/ 6-7.

Cyber Security for Critical Assets LATAM, Rio de Janeiro, web site:

www.criticalcybersecu- 2016 Fall Committee rity.com/latam/ 6-7.

23rd World Energy Conference, Istanbul, web site: www. wec2016istanbul.org. tr/ 9-13.

International Conference on Oil Reserves & Permian Basin In-Energy Management, New York, web Site: www.waset.org/conference/2016/10/newyork/ICOREM 10-11.

Valves, & Piping Conference & Expo, Las Vegas, web site: www. api.org/events-andtraining/calendar-ofevents/2016/tvp 10-13.

Natural Gas for High Horsepower Summit, Chicago, web site: www.hhpsummit.com/ 11-13.

OilComm Conference & Exposition, Houston, web site: www.oilcomm.com/ 11-13.

SEG International Exhibition and 86th Annual Meeting, Dallas, web site: www.seg.org/web/ annual-meeting-2016/ 16-21.

International Conference on Oil Reserves & Production, London, web site: www. waset.org/conference/2016/10/london/ ICORP 17-18.

The 8th Saudi Arabia International Oil & Gas Exhibition (SAOGE), Dammam, web site: www.saoge.org/ 17-19.

SPE Well Construction Fluids 2025 Forum: Meeting the Challenges, Dubai, web site: www.spe.org/ events/16fmel/ 17-19.

on Petroleum Measurement Standards Meeting, Los Angeles, web site: www.api. org/Events-and-Training/Calendar-of-Events/2016/fallcopm 17-21.

ternational Oil Show. Odessa, Tex., web site: www.pboilshow.org 18-20.

The 37th Oil & Money Conference, London, web site: www.oilandmoney.com/ 18-19.

Society of Petroleum Engineers (SPE) African Health, Safety, Security, Environment & Social Responsibility Conference & Exhibition. Accra. Ghana. web site: www.spe. org/events/hsea/2016/ 18-20.

IADC Well Control Europe Conference & Exhibition, Copenhagen, web site: www. iadc.org/event/2016well-control-europe/ 19-20.

SPE Latin America & Caribbean Heavy Oil & Extra Heavy Oil Conference, Lima, web site: www.spe.org/events/ laho/2016/ 19-20.

USAEE/IAEE North American Conference, Tulsa, web site: www. usaee.org/usaee2016/ 23-26.

Arctic Technology Conference (ATC), St. John's, Newfoundland & Labrador, web site: www.arctictechnologyconference.org/ 24-26.

SPE Russian Petroleum NOVEMBER 2016 **Technology Conference** & Exhibition, Moscow,

web site: www.spe. org/events/rpc/2016/ 24-26.

SPE North America Artificial Lift Conference & Exhibition, The Woodlands, Tex., web site: www.spe. org/events/alce/2016/ 25-27.

SPE Asia Pacific Oil & Gas Conference & Exhibition (APOGCE), Perth, web site: www.spe.org/events/ apogce/2016/ 25-27.

The 10th Element Oilfield Engineering with Polymers Conference. London, web site: oilfieldpolymers.nace. org/ 25-27.

Produced Water Quality Recycling & Reuse. Denver, web site: www.produced-waterquality-recycling-reuserockies.com/ 26-27.

Bottom of the Barrel Technology Conference (BBTC) Middle East & Africa 2016, Manama, web site: www.bbtcmena.biz 26-27.

International Conference & Expo on Oil & Gas, Rome, web site: oil-gas.conferenceseries.com/ 27-28.

Gulf Safety Forum (GSF) 2016, Doha, web site: www.gulfsafetyforum.com/ 30-31.

23rd Africa Oil Week Africa Upstream Conference 2016, Cape Town, web site: www. oilgas-events.com/Findan-Event/Africa-Oil-Week/ Oct 31-Nov 04.

SPE Annual Caspian

Technical Conference & Exhibition. Astana, Kazakhstan, web site: www.spe. org/events/en/2016/ conference/16ctce/ homepage.html 1-3.

4th Iran Europe Oil & Gas Summit, Berlin, web site: www.iransummit.com/1-3.

2nd International Conference & Expo on Oil & Gas, Istanbul, web site: oil-gas.omicsgroup.com/ 2-3.

7th Annual Summit Operational Excellence in Oil & Gas. Houston. web site: www.opexinoilandgas.com 7-9.

The Abu Dhabi International Petroleum Exhibition & Conference. (ADIPEC). Abu Dhabi, web site: www. adipec.com/ 7-10.

RefComm Mumbai 2016, Mumbai, web site: refiningcommunity.com/refcommmumbai-2016/ **7-11.**

Technology Conference web site: www.oshasa-(IPTC), Bangkok, web site: www.iptcnet.org/ pages/about/futuredates.php 14-16.

4th Fast Africa Oil & Gas Summit & Exhibition, Nairobi, web site: eaogs.com/15-17.

International Conference on Oil, Gas & Petrochemistry, Dubai, web site: www. waset.org/conference/2016/11/dubai/ ICOGP 16-17.

21st Annual Oil & Gas of Turkmenistan (OGT) Conference 2016, Ashgabat, web site: ogt.

theenergyexchange. co.uk/ 16-17.

Project Financing in Oil & Gas, London, web site: www.smionline.co.uk/energy/ uk/conference/Project-Financing-in-Oil-and-Gas 21-22.

EIC Connect Oil & Gas Conference & Exhibition, Manchester Central, UK, web site: www.the-eic.com/EIC-Connect/OilGas/AbouttheEvent.aspx 22-23.

International Conference on Shale Oil & Gas Engineering. London, web site: www.waset.org/conference/2016/11/london/ ICSOGE 24-25.

5th International Conference on Petroleum Geology & Petroleum Industry, Dubai, web site: petroleumgeology. conferenceseries.com/ 24-25.

Oil & Gas Safety & Health Conference 2016 OSHA Exploration International Petroleum & Production, Houston, com/conference/ 5-7. fetyconference.org/ Events/ugm/Osha2016/ default.aspx 29-30.

> OSEA2016 Exhibition & International Conference, Marina Bay conference/16afrc/ Sands, Singapore, web site: www.osea-asia. com Nov. 29-Dec. 2.

SPF Thermal Well Integrity & Design Sym- ing, Phoenix, web site: posium, Banff, Alta., web site: www.spe. org/events/en/2016/ symposium/16twid/ homepage.html Nov. 29-Dec. 1.

Society of Petroleum Engineers (SPE) Middle index.php?eventid=

East Artificial Lift Conference & Exhibition, Manama, Bahrain, OpEx MENA 2016 web site: www.spe.org/ events/meal/2016/ Nov. in Oil, Gas & Petro-30-Dec. 1.

DECEMBER 2016

International Conference on Oil Reserves & Power Issues, Hong Kong, web site: www. waset.org/conference/2016/12/hongkong/ICORPI 5-6.

International Conference on Energy Engineering & Oil Reserves, Hong Kong, web site: www.waset.org/conference/2016/12/hongkong/ICEEOR 5-6.

International Conference on Oil Reserves & IADC Critical Issues Energy Technologies, Hong Kong, web site: www.waset.org/conference/2016/12/hongkong/ICORET 5-6.

Kurdistan-Iraq Oil & Gas Conference & Exhibition, London, web site: www.cwckiog.

SPE/AAPG Africa Energy & Technology Conference, Nairobi City, Kenya, web site: www.spe. org/events/en/2016/ homepage.html 5-7.

5th World Congress on Petrochemistry & Chemical Engineerwww.petrochemistry. omicsgroup.com/ 5-7.

Third EAGE Integrated Reservoir Modelling Conference, Kuala Lumpur, web site: www.eage.org/event/

1477&Opendivs=s3 5-7. NACE International

Operational Excellence chemicals, Abu Dhabi, web site: www.opex. biz **5-7.**

Oil & Gas Supply Chain Procurement, Houston, web site: energyconference.network.com/ oil-gas-supply-chainprocurement-2016/6-7. Tex., web site: www.

SPE Heavy Oil Conference & Exhibition. Kuwait City, web site: www.spe.org/events/ hoce/2016/ 6-8.

Green Forum: Oil. Gas & Petrochemicals. Abu Dhabi, web site: www. greenforum.ae 8.

Middle East Conference & Exhibition, Dubai, web site: www. iadc.org/event/criticalissues-me-2016/ 13-14. Summit, Havana, web

ICOGPE 2016: 18th International Conference on Oil, Gas & Petrochemical Engineering, Dubai, web site: www.waset.org/ conference/2016/12/ dubai/ICOGPE/home/ 26-27.

JANUARY 2017

Global Oil & Gas Middle East & North Africa Conference, Cairo, web site: www. oilgas-events.com/ Find-an-Event/Global-Oil-Gas-Middle-East-North-Africa-(1) 24-26. site: www.spe.org/

SPE Hydraulic Fracturing Technology Conference, The Woodlands, Tex., web site: www. spe.org/events/ hftc/2017/ 24-26.

Pipeline Coating Technology Conference, Houston, web site: pipelinecoating.nace. org/ 24-26.

Offshore West Africa, Lagos, web site: www. offshorewestafrica.com/ index.html 24-26.

2017 API Inspection Summit, Galveston, api.org/Events-and-Training/Calendar-of-Events/2017/inspection Jan. 30-Feb 2.

FEBRUARY 2017

■ International Conference on Oil & Gas Proj-gomery, Tex., web site: ects in Common Fields, www.spe.org/events/ Amsterdam, web site: www.waset.org/conference/2017/02/amsterdam/ICOGPCF 7-8.

■ Cuba Oil & Gas 2017 web site: aogexpo.com. site: www.cubaoilgassummit.com/ 7-9.

7th Basra Oil & Gas International Conference & Exhibition. Basra. web site: www. basraoilgas.com/Conference/8-11.

SPE Canada Unconventional Resources Conference, Calgary, web site: www.spe. org/events/en/2017/ conference/17urc/ homepage.html 15-16.

SPE Canada Heavy Oil Technical Conference, Calgary, web events/en/2017/ conference/17choc/ homepage.html/ 15-16.

NAPE Summit, Houston, web site: napeexpo.com/shows/ about-the-show/summit 15-17.

International Conference on Petroleum & Petrochemical Engineering, London, web site: www.waset.org/ conference/2017/02/ Iondon/ICPPE 16-17.

19th International Conference on Oil, Gas & Petrochemical Engineering (ICOGPE 2017), Venice, web site: www.waset.org/ conference/2017/02/ venice/ICOGPE 16-17.

Society of Petroleum Engineers (SPE) Reservoir Simulation Conference. Montrsc/2017/ 20-22.

Australasian Oil & Gas Exhibition & Conference (AOG), Perth, au/ 22-24.

LNG Summit, Houston, web site: Ing-usa. com/ 23-24.

Nigeria Oil & Gas Conference & Exhibition. Abuja, web site: www. cwcnog.com/ Feb. 27-Mar. 2.

MARCH 2017

International Conference on Oil, Gas & Petrochemical Engineering, Rome, web site: www.waset.org/ conference/2017/03/ rome/ICOGPE 5-6.

Society of Petroleum Engineers (SPE) 20th Middle East Oil & Gas Show & Conference (MEOS), Manama, Bahrain, web site: meos17.com/ 6-9.

Safety at risk



STEVEN PORUBAN Managing Editor-News

During what has now become a prolonged downturn for the oil and gas industry, authorities worldwide are keeping their sights set on maintaining high safety standards in oil and gas operations, particularly offshore. At a time when reduced budgets could translate into cost-cutting in all the wrong places, those monitoring industry's safety record are justifiably concerned.

"We're worried. It's our job to be worried," Anne Myhrvold, director general of Petroleum Safety Authority Norway, told a safety lunch during Offshore Northern Seas (ONS) 2016 Exhibition & Conference in Stavanger late last month. "The industry must ensure that constant attention is paid to risk and safety—in every single operation and job," she said.

Safety at risk

"It's our job to challenge you, the industry, when we fear that safety in the industry is going into reverse," Myhrvold said. "Put bluntly, our role is to be the regulator, to ask questions. And that's what we're doing here today by asking whether safety is at risk."

Over the last year in particular, this has been precisely the question being put to industry by PSA Norway: Is safety now at risk?

"We're currently working to determine if accidents, incidents, trends, and results over the past couple of years justify the claim that safety is under threat," Myhrvold stated.

"During this work, we've pursued a discussion with those of you who're responsible for day-to-day operations in the petroleum sector. What do you think about this issue—and what are your reasons for thinking as you do?" she asked.

The very state of awareness that there exists such a question—Is safety at risk?—is as important as probing to answer the question itself, she said. Safety, she said, is not all about "figures, trends, and analyses."

Myhrvold said, "Behind these numbers stand people—colleagues we're all working together to protect, just as much in periods with demanding changes and financial pressures as in the good times."

Looking to the future

Safety could be enhanced, she suggested, through greater efficiency, while "emphasizing that the industry must always have its eye on the future." This could be accomplished by "looking back and learning" from the past, she said.

"At the same time, it's important to learn from what goes well and to identify why it does so," she said, with this challenge: "I would urge everyone to roll up their sleeves and to identify and implement measures which reduce risk."

Myhrvold emphasized that individual companies as well as industry as a whole "would suffer if the petroleum sector failed to keep its eye on the future." She said, "Wrong choices and poor quality could end in disaster."

She said, "I have said before, and will say again, that understanding both the immediate and the long-term consequences of the changes is crucial. Tomorrow will be shaped today. Taking care of expertise and knowledge is the key to a safe future for this industry."

In its annual report published in February, PSA Norway summarized some of the most important challenges thought to face industry in 2016. In the report, Myhrvold used 10 key terms to describe what industry's position should be on these challenges. The terms were concern, efficiency, focus, change, short-termism, robustness, prudence, collaboration, risk, and confidence.

The last of these, confidence, was perhaps the most heavily emphasized. Myhrvold said that while restructuring would continue to make "a clear mark" on operations and safety in Norway and elsewhere, she had confidence in the future.

"It mustn't be forgotten that the industry has a lot of knowledge and experience that can be built on," she said. "Thanks to clear regulatory requirements, enforcement of these demands, and a responsible industry, we have a solid foundation for future work."

She concluded, "But the companies must always accept that safety is a perishable commodity. Yesterday's good results carry no weight on the day an accident strikes."



ENGINEERING FOR ANY TERRAIN DESIGNING PIPELINES NATIONWIDE

WE ENGINEER ANY PIPELINE TYPE:

- + Gathering Lines
- + Transmission Pipelines
- + Distribution Pipelines
- + Water Pipelines

EXCELLENCE FROM THE GROUND UP

We specialize in helping organizations meet their digital mapping and survey needs while working hands-on with our clients.

USING OUR IN-HOUSE MOBILE APP the same information we develop to view through a web browser can be viewed on any modern portable device, including Android, iPhone and Windows Phone. This connectivity allows for seamless transitions from office to field, field to office.



GIS MAPPING

2D and 3D solutions.

CAD DESIGN

Alignment sheets, drawings.

FIELD SURVEY

Accuracy for all terrains.

218.216.1112 info@tdsmn.com www.tdsmn.com

Activists' veto power

Activists have received veto power over pipeline projects in the US. Suddenly, infrastructure investments face new risk.

For its Dakota Access Pipeline, Energy Transfer Partners LP has permits and a court opinion rejecting a request for temporary injunction against construction of part of the 1,172-mile project between North Dakota's Bakken play and Paducka, Ill. Yet the Departments of Justice, Interior, and the Army have suspended construction of the segment anyway.

Consultation challenged

The challenge comes from the Standing Rock Sioux Tribe, which has culturally important land near the pipeline route at Lake Oahe on the border of North and South Dakota. In a lawsuit, the tribe says the Army Corps of Engineers didn't consult its officials as required by the National Historical Preservation Act

Judge James E. Boasberg, of the US District Court for the District of Columbia, disagrees. In a 58-page ruling, he painstakingly describes efforts by Corps officials and archaeologists to engage Standing Rock Sioux officials. Telephone calls weren't returned. Meetings at which Corps officials hoped to make presentations were adjourned prematurely.

When the pipeline company made its first formal permit request—to conduct soil-bore testing over a tiny area accessible by existing roads—other tribes and state officials responded. The Standing Rock Sioux historic preservation officer didn't reply until the day the Corps granted the permit. She then demanded more surveys and tribal monitoring of the surveys and construction, expressing concern for a site almost half a mile from the nearest area likely to have been affected by the test. Allegations that the Corps didn't consult adequately on the soil-bore test formed the basis of the tribe's challenge to subsequent permits. According to Boasberg, however, "The Corps has documented dozens of attempts it made to consult with the Standing Rock Sioux from the fall of 2014 through the spring of 2016 on the permitted [Dakota Access Pipeline] activities."

This is not a case of insensitivity to aboriginal culture. The judge says the record shows ETP changed its route through North Dakota alone 140

times to avoid potential cultural resources and opted to transit "well-trodden ground wherever feasible." It also interrupted work to address concerns about the possibility of harm to important features.

This is instead a single interest group, which happens to be an Indian tribe, straining legality to thwart pipeline construction. Naturally, the tribe enjoys support from environmental groups resisting oil and gas logistics everywhere to discourage production, members of which crowded protests against Dakota Access. The court didn't mention this, but behavior of the Standing Rock Sioux historic preservation officer, Waste' Win Young, on Dakota Access fits a pattern that underscores tribal motivations. In 2015, she used the same argument—insufficient consultation—in South Dakota testimony opposing the Keystone XL pipeline.

Justice, Interior, and the Army acted on Sept. 9, the day Boasberg issued his opinion. In a joint statement, the Army said it wouldn't authorize Dakota Access construction adjacent to or under Lake Oahe "until it can determine whether it will need to reconsider any of its previous decisions regarding the Lake Oahe site under the National Environmental Policy Act or other federal laws." And the agencies said they'd invite Native American tribes to "formal, government-to-government consultations" on adequacy of consultation within existing laws and on the possible need for new legislation. In other words, Standing Rock Sioux officials and their environmentalist friends couldn't block the pipeline by sandbagging consultation under existing statutes, so the administration will consider new statutes

Stymieing work

ETP calls Dakota Access 60% complete. It has spent \$1.6 billion on the project and has judicial validation of its permitting exertions and cultural prudence. Still it must wait while federal departments invent ways to stymie work and keep Americans from benefiting from new abundance of affordable energy.

Yet again in the imperious presidency of Barack Obama, therefore, law yields to demands of an activist minority, taking with it the economic interests of most Americans.



The Arab Republic of Egypt

Ministry of Petroleum and Mineral Resources

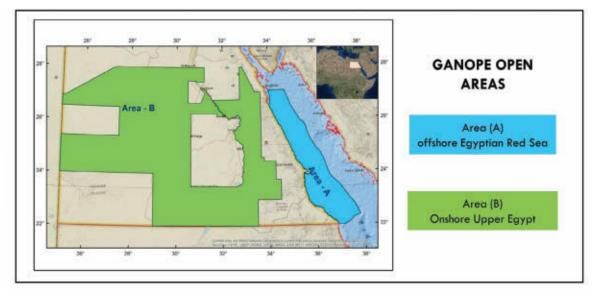




Announcement For

NON-EXCLUSIVE MULTI-CLIENT SEISMIC SURVEY PROJECT, IN GANOPE OPEN AREAS

Ganoub El Wadi Petroleum Holding Company requests Geophysical Service Companies and Service providers to propose program to collect new geophysical data and to reprocess and update the existing data. GANOPE OPEN AREAS based on Request for Proposal process (RFP) are divided into two separate regions as follows: Area (A) Offshore Egyptian Red Sea and Area (B) Onshore Upper Egypt as shown in the map and according to Non-Exclusive Multi-Client basis.



Interested Companies can review the technical data. The cost of the RFP documents is Two Thousands (2,000) US\$ and is Non-Refundable, starting from Tuesday, August 9th, 2016 at Ganope Premises:

El Nour Street from El Nozha Street, Nasr City, Cairo, Egypt P.O.B.: 3011 El Horria.

More Information of Ganope Multi-client Project, Ganope Open Area Coordinates and Available Data can be obtained through Ganope website: www.ganope.com

The closing date will be on Thursday, December 15th, 2016 at 12:00 noon, Cairo local time

For more information, please contact:

Ganope Vice Chairman for Agreements and Exploration Tel.: +202 26910185 Fax: +202 26910184

E-mail: osama.farouk@ganope.net

Groups troubled over halted work on part of Dakota Access pipeline

Nick Snow

Washington Editor

The Obama administration's withdrawal of a permit for construction of the Dakota Access crude oil pipeline when work was already under way is both unprecedented and deeply troubling, the presidents of the American Petroleum Institute and North America's Building Trades Unions said.

"This sets a precedent which ignores the rule of law. It's a unilateral attempt to change rules in the middle of the game that goes beyond pipelines, and could threaten roads, bridges, and other infrastructure projects," API Pres. Jack N. Gerard told reporters during a Sept. 13 teleconference.

"We have never seen a situation like this in the building trades," said NABTU Pres. Sean McGarvey, who also participated. "Our members have been working on this project for 4 months now and have been threatened by busloads not of local people, but protesters from outside.

"We absolutely support full federal investigations into violence against people who simply were trying to get to work. Anything less is intolerable," McGarvey said.

Their remarks came 4 days after the US Departments of Justice and the Interior, as well as the US Army jointly blocked construction of a portion of the proposed 1,172-mile, 30-in. pipeline after a federal district judge rejected the Standing Rock Sioux Indian tribe's request for a preliminary injunction (OGJ Online, Sept. 12, 2016).

In their joint statement, the federal entities said they supported people's rights to assemble and speak freely, but urged everyone involved to avoid violence and promised to deploy resources "to help state, local, and tribal authorities, and the communities they serve, better communicate, defuse tensions, support peaceful protest, and maintain public safety."

Action condones lawlessness

"Most of this pipeline isn't even on Indian land," Gerard responded. "This sort of action condones lawlessness after all the parties involved in the pipeline's construction got the necessary permits during months of opportunities for input at the federal, state, and local levels from all the stakeholders."

McGarvey said protests against new energy projects in general have become extreme. "We've raised concerns about violence involving projects elsewhere, particularly Tesla's in California where workers have been threatened." he said.

Meanwhile, the Midwest Alliance for Infrastructure Now (MAIN), a partnership of agriculture, business, and labor entities that supports construction of projects in the Midwest, and the National Association of Manufacturers in Washington protested the Obama administration's action with a newspaper advertisement in several major markets.

"We absolutely need these pipelines," Ross Eisenberg, NAM's vice-president for energy and resources policy, told OGJ. "That's why we're supporting this one and others. We believe projects need to be held to the highest safety and environmental standards, but once these are met, let them be built. That's what this comes down to."

Kelcy Warren, chief executive of Energy Transfer Partners LP, the pipeline project's sponsor, said in a Sept. 13 memorandum to employees that the project is nearly 60% complete, employs more than 8,000 skilled laborers who are constructing it, and has cost more than \$1.6 billion so far. "We intend to meet with officials in Washington to understand their position and reiterate our commitment to bring the Dakota Access Pipeline into operation," he said.

EIA counts 5,000 DUC wells in major US producing regions

Matt Zborowski

Assistant Editor

Estimates by the US Energy Information Administration indicate the August count of drilled but uncompleted (DUC) wells in the seven major US tight oil and shale gas producing regions totaled 5,031, down slightly from the 5,065 counted in July.

The new supplement to EIA's monthly Drilling Productivity Report (DPR) covers inventories in the Bakken, Eagle Ford, Haynesville, Marcellus, Niobrara, Permian, and Utica regions, where 92% of US crude oil production increases

and all US natural gas production increases occurred during 2011-14.

The oil-dominant Bakken, Eagle Ford, Niobrara, and Permian regions altogether tallied 4,117 DUC wells, while the gasdominant Haynesville, Marcellus, and Utica regions counted the remaining 914. In the oil regions, the estimated DUC well count increased during 2014-15, but declined by about 400 over the last 5 months. The DUC well count in the gas regions has generally been in decline since December 2013.

In the Permian, where the Baker Hughes Inc. tally of active drilling rigs has risen by 66 since May 13, the DUC well inventory recorded the only August increase of the seven regions, gaining 38 from its July total to 1,348. EIA also projects the basin's crude production to rise 22,000 b/d in October from its September total to just fewer than 2 million b/d.

Consistent with its recent oil output projections, the Eagle Ford's DUC well inventory is estimated to have posted the largest decline of the major producing regions in August, dropping 36 to 1,261. For October, oil production is seen falling 46,000 b/d month-over-month and gas production is expected to lose 198 MMcfd month-over-month.

At 701, the Niobrara had an estimated 11 fewer DUC wells in August compared with its July tally. A monthly decline of 8,000 b/d in oil production and 60 MMcfd of gas production is expected for October. The Bakken's DUC well inventory for August was down 4 from its July total to 807. For October, EIA projects a 28,000-b/d drop in oil output and 25 MMcfd drop in gas output.

Using its own data, Oslo-based oil and gas consulting service Rystad Energy separately projects a likely decline in US DUC wells over the next 8-12 months, reflecting the commerciality of DUC horizontal oil wells in a steady \$40-50/bbl crude oil price environment (OGJ, Sept. 6, 2016, p. 67).

In the Marcellus, 642 DUC wells in August were down 16 compared with the July count. Gas output from the shale play is expected to drop 22 MMcfd month-over-month in October to 17.78 bcfd. The Hayneville's DUC well inventory fell by 2 in August to 143, and its gas output is projected to drop 34 MMcfd in October to 5.81 bcfd. The Utica recorded a 3-DUC well drop in its August count to 129, but its gas production is forecast to rise 2 MMcfd in October to 3.6 bcfd.

Southeast Asia energy security is long-term concern, House panel told

Nick Snow

Washington Editor

Southeast Asia's long-term oil and gas security remains uncertain despite current global supply abundance and low prices, the National Bureau of Asian Research's Energy Se-

curity Program director told a US House Foreign Affairs subcommittee.

Energy and national security are synonymous and will remain a key strategic worry for the region's governments, especially China, Japan, South Korea, and India, which are all key powers, Mikkal E. Herberg said during a Sept. 8 hearing of the Asia and the Pacific Subcommittee.

"The governments in Asia remain deeply concerned about heavy dependence on supplies from the Middle East," Herberg said in his written statement. "This dependence is rising as low-cost production rises in the Persian Gulf while at the same time production is declining from many other parts of the world, including sharp recent declines in US unconventional production.

"Asia, especially China, will need to play a greater role in supporting political stability in the Middle East and security of the sea lanes from the Persian Gulf to Asia," he said. "Collaboration between the US and China on security of the Indo-Pacific sea-lanes will be essential to energy security for Asia. This is a key strategic challenge for the US and the rest of oil import-dependent Asia." China recently became the world's largest oil and gas investor as its national oil companies sought overseas supplies, Herberg said. This further accentuates its growing importance in global energy security diplomacy, he noted.

"It is expanding its diplomatic and strategic footprint across the world's key energy exporting regions with important implications for US strategic and foreign policy influence, especially in the Middle East," Herberg said. "The US will need to find ways to work with China to collaborate on our common interests in providing security and strengthening political stability in these key energy exporting regions, including the Middle East, Africa, Central Asia, and Latin America."

Regional cooperation needed

Regional cooperation is paramount as diverse cultures and national boundaries affect much of Southeast Asia's energy infrastructure, but many countries' governments prefer to go-it-alone for now, the subcommittee's chairman observed in his opening statement. "Energy options are limited throughout much of Asia, and the fact remains that regional cooperation will be necessary to overcome the energy shortage conundrum," Rep. Matt Salmon (D-Ariz.) said.

Salmon said the US began shale gas exports by sea this year and is projected to become the world's third-largest LNG supplier within 5 years.

"Asian buyers already have contracted to purchase more than half the US supply of LNG, and will continue to affect global energy policy on a massive scale," Salmon said. "The Asia-Pacific needs American leadership to assist with the security concerns of our partners and allies, to maintain the rule of law and freedom of navigation crucial to energy security, and to provide critical energy supplies and access

WATCHING GOVERNMENT



Why marginal wells matter

Terminology can seem to trivialize something that is actually quite important. Consider US marginal crude oil and natural gas wells. Individually, they produce 10 b/d of crude or 60 Mcfd of gas or less. Collectively, they matter a lot, a recent Interstate Oil & Gas Compact Commission report showed.

Such wells remain in widespread operation across the US and continue to reliably produce a meaningful share—72.2% of all operating domestic wells—despite current industry challenges, IOGCC's 2015 Marginal Well Report said.

"The time period provided in this particular report is during a dramatic shift in production with extreme price swings for the oil and natural gas industry," noted IOGCC Executive Director Carl Michael Smith. "This report will show the vital role marginal wells play for our nation's energy security and independence."

The report, which included activity in 29 states, is based on data from the association of state oil and gas regulators' marginal well survey that covers production activity for calendars years 2013, 2014, and 2015. It found that marginal, or stripper, wells have contributed more than \$300 billion of production in the form of 2.85 billion bbl of oil and 19.9 billion Mcf of gas over the last 10 years.

"Marginal wells are an integral part of Oklahoma's oil and natural gas landscape," Oklahoma Energy Resources Board Executive Director Mindy Stitt said. "Along with the IOGCC, the OERB and Sustaining Oklahoma Energy Resources are committed to supporting marginal well owners and operators through both public and professional education."

The report said that the number of producing marginal US wells increased by nearly 24,000, or 3%, since the prior survey in 2012. Marginal production remains a substantial share of domestic oil and gas operations, it added.

'Small business sector'

"Stripper wells are the small business sector of the nation's oil and gas industry. They are frequently family-owned, predominantly in rural areas, and passed down through generations," said National Stripper Well Association Chair Darlene Wallace, who also owns and operates Columbus Oil Co. in Seminole, Okla.

Elimination of such wells in 2015 would have triggered an estimated direct loss of 57,560 oil and gas jobs and \$4.4 billion in direct earnings within the survey states, according to the report, which can be found at IOGCC's web site.

"This important study provides the justification for maintaining access to literally billions of barrels equivalent of reliable oil and gas in the US," Research Partnership to Secure Energy for America Pres. Thomas Williams said. It also could help identify fair tax and regulatory policies for domestic conventional oil and gas wells as well as research and development needs, he said.

to new energy technologies."

Herberg noted that LNG supplies will be important to Asia's ability to make a more rapid shift from coal toward much less carbon intensive gas during the long transition to renewable energy supplies.

"US LNG exports are a key factor in today's much lower LNG prices, along with growing supplies from Australia and elsewhere," Herberg said. "US LNG exports are also extremely important to Asia's ability to diversify its LNG imports away from potentially unstable suppliers and to maintain affordable prices. This is especially important to Japan and South Korea, key US allies in the region and the two largest LNG importers in the world."

US officials report progress in developing gas off Israel, Cyprus

Nick Snow

Washington Editor

Emphasizing that significant challenges remain, two US government officials told two US House Foreign Affairs subcommittees that progress is being made in helping Israel and Cyprus develop their offshore natural gas resources in the eastern Mediterranean Sea.

"The future that I see for the region includes new and old pipelines connecting Israel's offshore resources to Jordan, Egypt, Turkey, and the Palestinian Authority," Amos J. Hochstein, special envoy and coordinator for international energy affairs at the US Department of State, said during the Middle East and North Africa Subcommittees' joint hearing on Sept. 9.

"It includes Cypriot gas exports to Turkey and Egypt, allowing Egypt to satisfy its own power needs and export surpluses to international markets via existing, but now idle, LNG terminals," Hochstein said.

Regulatory certainty, a business

climate that is conducive to investment, contract sanctity, and close cooperation between the government and private sector are still critically important in the eastern Mediterranean, Hochstein said in his written testimony.

"The lack of regulatory clarity and stability cost Israel years in the development of its largest offshore resource. But, despite early challenges, I am now optimistic and confident in the long-term stability of energy development in the region," he said.

But a second witness warned that continued lower global gas prices and falling demand in Europe suggest that intense competition for customers could develop.

"In the eastern Mediterranean, there are competing proposals to develop pipeline and LNG infrastructure to support regional gas demand—each with a unique set of challenges and each confronted by an increasingly competitive global supply for LNG. At present, the focus appears to be on developing regional gas pipelines," said Jonathan Elkind, assistant secretary for international affairs at the US Department of Energy.

Many agreements proposed

As Israel considers plans to become an energy exporter, multiple export agreements have been proposed with various countries, he noted in his written testimony.

Noble Energy Inc., which discovered Tamar gas field off Israel in 2009 (OGJ Online, Jan. 19, 2009), signed a sales agreement with two Jordanian companies to provide gas supplies from the field in early 2014, and has letters of intent with at least three Egyptian firms for transport of gas via subsea pipeline to existing LNG facilities for export, as well as Egyptian domestic power generation, Elkind said.

Eni SPA's August 2015 discovery of Zohr gas field (OGJ Online, Aug. 31, 2015), with an estimated 70 tcf of recoverable resources, offshore Egypt may make selling gas to Egypt and using Egyptian LNG facilities more challenging for Israel, he said.

"The Israeli government is also considering the idea of transporting Israeli and Cypriot gas through a new subsea pipeline that would run to mainland Greece, which would be a very long and expensive route, and presumably therefore challenging to construct given current market conditions," Elkind said. "A consortium led by Noble Energy discovered gas in the Aphrodite field offshore of Cyprus estimated to hold 5 tcf of potential resources. Israeli and Turkish officials have also indicated the time may be right to explore exporting gas to Turkey via pipeline."

Hochstein said, "Cyprus just concluded a successful third bid round, with bids from companies including ExxonMobil, Qatar Gas, and others. This cycle of exploration and development in the region will continue as long as discoveries continue to be made, expanding potentially to places like Lebanon and Greece."

He said, "I believe that the eastern Mediterranean remains an underexplored and underdeveloped area, and I fully expect that significant discoveries will continue to be

made there. However, the market is still looking for validation that historic political differences will not get in the way of investment and development."

IEA: Oil outlook darkened by demand growth slump, production rise

In its September Oil Market Report, the International Energy Agency said a slowdown in global oil demand growth, coupled with rising global oil production and swelling inventories, means the world oil market may take longer than expected to return to balance.

Oil demand growth has eased to 800,000 b/d in this year's third quarter from 1.4 million b/d in the second quarter. Demand growth in China and India are wobbling. Global oil production is still expanding, with the loss from nonmembers of the Organization of the Petroleum Exporting Countries more than making up that from the cartel's producers.

"Supply will continue to outpace demand at least through the first half of next year. Global inventories will continue to grow," IEA said.

This month's report marked a sharp change in IEA's view of the oil market. In last month's OMR, the agency forecast supply and demand broadly in balance over the rest of this year and expected inventories to fall.

Demand

Global oil demand is forecast to grow by 1.3 million b/d in 2016, a downgrade of 100,000 b/d on a previous forecast due to a more pronounced 2016 third-quarter slowdown. Momentum eases further to 1.2 million b/d in 2017 as underlying macroeconomic conditions remain uncertain.

Since peaking at a near 5-year high of 2.3 million b/d in third-quarter 2015, year-over-year global oil demand growth has steadily decreased, easing to 1.6 million b/d in this year's first quarter and to 1.4 million b/d in the second quarter. Third-quarter year-over-year growth has plunged to 800,000 b/d due to dwindling demand growth by Organization for Economic Coordination and Development members, as well as a marked slowdown in India and China.

"Chinese demand growth all but disappeared as the economy continued to restructure and slow, while heavy flooding curbed gains in road transport and 'blue sky' policies ahead of September's G20 meeting restrained industrial demand," IEA said. The agency noted that India's expansion continued to slow sharply, with growth easing to a 16-month low.

In Europe, demand contractions have been seen in July, particularly in Italy, France, Austria, and Finland. Growth momentum in the US has also slowed.

Supply

Global oil supplies dropped 300,000 b/d year-over-year in August on lower non-OPEC output, averaging 96.9 million b/d. Near-record OPEC supply just about offset steep declines from non-OPEC.

Crude oil output from OPEC rose to unprecedented levels in August as Middle East producers ramped up and lifted overall supply to 33.47 million b/d. The biggest increases were from Kuwait and the UAE, which pumped at their highest levels ever. Output from Saudi Arabia held near an all-time high and production from Iran bumped up to 3.64 million b/d. Overall OPEC crude output stood 930,000 b/d above a year ago. Including NGLs, OPEC production was an impressive 1.1 million b/d higher than a year earlier.

Saudi Arabia's vigorous production has allowed it to overtake the US and become the world's largest oil producer.

After two consecutive months of rising supplies, total non-OPEC oil production declined by 300,000 b/d in August to 56.4 million b/d, according to IEA data.

"The US accounted for most of the loss, while maintenance at the [ExxonMobil Corp.]-operated Sakhalin field dropped Russian output to its lowest in more than a year. The massive Tengiz field in Kazakhstan was also operating at reduced levels. North Sea loading schedules indicate that output eased after a bumper month in July," IEA said.

Stocks

OECD total inventories built 32.5 million bbl in July to a new record of 3,111 million bbl. As refinery activities reached a summer peak, crude oil inventories refused to decline until an exceptional storm-related draw hit the US in late August.

Gasoline has started the journey towards more normal levels, at least in the US, while the diesel overhang appears to have stopped growing in the west as barrels move eastwards.

LPG markets are in a glut of their own, with other products—mainly propane—struggling to find outlets in a globally oversupplied gas liquids market.

Chinese implied crude balances showed another strong build in August, after having eased during June and July, as customs data showed exceptionally high crude imports. OGJ

EOG, Yates to merge in \$2.5-billion deal

Matt Zborowski

Assistant Editor

EOG Resources Inc., Houston, has agreed to combine with Yates Petroleum Corp., Abo Petroleum Corp., MYCO Industries Inc., and certain other entities.

Under the terms of the deal, EOG will issue 26.06 million

shares of common stock valued at \$2.3 billion and pay \$37 million in cash. EOG also will assume and repay at closing \$245 million of Yates debt offset by \$131 million of anticipated cash from Yates.

Yates is a privately held, independent crude oil and natural gas company with 1.6 million net acres across the western US, with production of 29,600 boe/d net, of which 48% is crude oil, and proved developed reserves of 44 million boe net.

Yates has 186,000 net acres in the Delaware basin in New Mexico, 138,000 net acres in the Northwest Shelf in New Mexico, 200,000 net acres in the Powder River basin, and an additional 1.1 million net acres in New Mexico, Wyoming, Colorado, Montana, North Dakota, and Utah.

EOG says the deal adds an estimated 1,740 net premium drilling locations in the Delaware and Powder River basins, representing a 40% increase. The firm defines a premium drilling location as a direct aftertax rate of return of at least 30% assuming a \$40/bbl flat crude-oil price. EOG plans to commence drilling on the Yates acreage in late 2016 with additional rigs added in 2017.

The Delaware basin acreage, which EOG says is highly prospective for the Wolfcamp, Bone Spring, and Leonard shale formations, brings the combined company's total Delaware position to 424,000 net acres, a 78% increase.

The Northwest Shelf acreage is prospective for the Yeso, Abo, Wolfcamp, and Cisco formations, which EOG says have the potential to contribute additional amounts of premium inventory with application of the firm's completion and precision targeting technologies and low cost structure.

The deal also adds 81,000 net acres from Yates in the core development area of the Powder River basin that is prospective for the Turner oil play. In total, Yates contributes 200,000 net acres in the Powder River, doubling EOG's total position in the basin. EOG says the position has exploration potential for multiple stacked-pay formations.

Anadarko to buy FMOG's deepwater gulf assets for \$2 billion

Matt Zborowski

Assistant Editor

Anadarko Petroleum Corp., Houston, has agreed to acquire the deepwater Gulf of Mexico assets belonging to Freeport McMoRan Oil & Gas (FMOG), a subsidiary of Phoenix-based mining firm Freeport-McMoRan Inc., for \$2 billion.

Effective Aug. 1 and expected to close before yearend, the deal will double Anadarko's ownership in its operated Lucius deepwater development to 49% and add 80,000 boe/d, 80% of which is oil, to the firm's sales-volume guidance.

The acquisition comes as Anadarko lifts Lucius field's

estimated ultimate recovery to more than 400 million boe from the previous 300 million boe given "strong reservoir performance and facility productivity."

Gross oil sales volumes through the Lucius facility recently surpassed 100,000 b/d. Accounting for the newly acquired assets, Anadarko's gulf position will have net sales volumes of 155,000 boe/d, 85% of which will be oil.

Al Walker, Anadarko chairman, president, and chief executive officer, noted the deal expands the firm's gulf infrastructure, adds to its "inventory of low-cost, subsea tieback opportunities, and bolsters optionality with new exploration prospects."

Lucius field lies on Keathley Canyon Blocks 874, 875, 918, and 919 about 240 miles south of Louisiana's coast in 7,100 ft of water. Production from the facility began in early 2015 (OGJ Online, Jan. 19, 2015).

"We expect these acquired assets to generate substantial free cash flow, enhancing our ability to increase US onshore activity in the Delaware and DJ basins," Walker said. Excluding the acquired assets, Anadarko is expected to increase its full-year capital guidance to \$2.8-3 billion, primarily reflecting the increased activity in those onshore basins.

"Our current plans are to add two rigs in each play later this year, and to increase activity further thereafter, with an expectation of more than doubling our production to at least 600,000 [boe/d] collectively from these two basins over the next 5 years," he said.

Walker expects the rise in activity over that time period to result in a companywide 10-12% compounded annual growth rate in oil volumes in a \$50-60/bbl oil-price environment.

Meanwhile, Freeport McMoRan recently restructured FMOG into an operating division (OGJ Online, Apr. 6, 2016). With the latest divestment, Richard C. Adkerson, FMOG president and chief executive officer, said Freeport-McMoRan now has completed \$6 billion in asset sales for the year as part of its effort to slash debt and direct resources to its copper business.

EIA: North American refiners less profitable than global average

The US Energy Information Administration noted that refinery earnings were lower in this year's second-quarter compared with the same time last year and are converging among different locations globally.

"North American refiners, which for years were consistently more profitable than other refiners, were less profitable than European refiners and the global average, based on the four-quarter moving average of profits. Changes in the difference between North American and European crude

oil prices are likely contributing to the converging profits," EIA said.

Driven largely by the decline in crack spreads in the second quarter, 21 of 27 refining companies experienced a year-over-year decline in refining profits, as measured by earnings per barrel processed.

In addition to changes in crack spreads, earnings per barrel reflect transportation costs and other operating expenses. Also, refiners use different crude-oil blends and produce different yields of products, which changes the per barrel earnings among refiners.

The narrowing gap between refiner crude oil acquisition costs for US and global refiners is a key factor driving the convergence in refinery profits. North American refiners enjoyed a large discount to global crude oil prices for several years, measured by the difference between North Sea Brent crude oil prices and the US composite refiner acquisition cost. Since third-quarter 2015, the discount has not widened beyond \$4.50/bbl, reducing the cost advantage of some US refiners.

During 2012-13, rapid increases in US and Canadian crude oil production and insufficient infrastructure to move this oil to refining centers inexpensively contributed to the wide spread between the Brent price and average US refiner acquisition costs. These factors began to reverse in 2014 and 2015, as new pipeline systems increased takeaway capacity from producing areas to refining areas, such as the Bridge-Tex and Cactus pipelines in West Texas and Flanagan South in the Midwest. US crude oil production declines, which began on a year-over-year basis in December 2015, also contributed to a comparatively tighter crude oil market in North America.

In the European market, refiners may be achieving increased refining efficiency by consolidating operations. The European companies included in this analysis reduced distillation capacity by 248,000 b/d in 2015, the fourth consecutive year of reductions. In addition, as Russian, Iranian, and Iraqi crude oil production has increased, some European refiners may be receiving lower-priced crude oil. For example, the price of Mediterranean Urals—a Russian crude oil many inland European refiners process—has on average been more than \$2/bbl less than the price of Brent for most of 2016—the largest sustained price difference since at least 2012. This may also be contributing to higher European refiner profits in recent quarters.

Global crack spreads have remained low in this year's third quarter, suggesting continued downward pressure on refinery profits. Absent meaningful changes in crude oil and petroleum product price differentials, however, refinery profits will likely display smaller variability across different locations than between 2012 and 2014, EIA said.

LyondellBasell's La Porte complex due HDPE plant

Robert Breisford

Downstream Technology Editor

LyondellBasell Industries NV has decided to build its recently approved project for a US Gulf Coast high-density polyethylene (HDPE) plant at the company's La Porte, Tex., manufacturing complex along on the south shore of the Houston Ship Channel (OGJ Online, July 29, 2016).

The decision to site the project at its La Porte operations results from its ideal location in terms of feedstock advantage, existing infrastructure for product exports, and its exceptional US Gulf Coast workforce, said Bob Patel, Lyondell-Basell's chief executive.

In addition to producing ethylene, propylene, linear low-density polyethylene, and low-density polyethylene, the La Porte complex also serves as the company's primary location for its acetyls business, including an integrated chain of manufacturing units that produce methanol, acetic acid, and vinyl acetate monomer.

With construction scheduled to begin in early 2017, startup of the HDPE plant remains on track for 2019, Lyondell-Basell said.

First announced in July, the project will include a 1.1 billion-lb/year (500,000-tonne/year) HDPE plant that will be the first ever to use LyondellBasell's proprietary Hyperzone PE technology, a cascade-gas phase process based on the company's existing Multizone circulating-reactor technology, the operator said.

Part of LyondellBasell's long-term strategy to take advantage of increased North American shale gas production, the HDPE project follows a series of completed and ongoing projects to expand its chemical business, including ethylene expansions of 800 million lb/year and 250 million lb/year at its LaPorte and Channelview, Tex., plants, respectively,



LyondellBasell has decided to build its recently approved US Gulf Coast HDPE plant at its La Porte, Tex., complex along the Houston Ship Channel. Photo from LyondellBasell.

as well as an 800 million-lb/year expansion currently under way at its Corpus Christi, Tex., complex (OGJ Online, July 28, 2014; May 2, 2014; July 1, 2013).

LyondellBasell's plan to build the world's largest propylene oxide and tertiary butyl alcohol plant at its Channelview complex for startup in 2020 also continues to progress, the company said.

Unipetrol wraps cracker repairs at Litvinov petchem complex

Robert Breisford

Downstream Technology Editor

Unipetrol AS is preparing for a gradual restart of its 544,000-tonne/year (tpy) ethylene plant in the Chempark Zaluzi petrochemical complex in Litvinov, Czech Republic, after completing a more than 10-month reconstruction of the steam cracker, which was shuttered following an August 2015 explosion and ensuing fire at the site (OGJ Online, Dec. 7, 2015).

With repair and reconstruction works at the steam cracker now completed and construction of four pyrolysis furnaces nearing an end, Unipetrol is now in the process of

conducting technological safety tests of the newly rebuilt cracker in preparation for the unit's return to service, it said.

A series of startup tests on individual units at the plant most recently occurred Aug. 30-31, according to Environmental Centre Most for the Ore Mountains, an agency that monitors air quality in the region.

Alongside repairs to existing and construction of furnaces, the steam cracker's \$167.8-million reconstruction program included repairs to damaged chimney flue pipe bridges, wiring, and to the propylene-column safety system; replacement of elements of measurement and control; and isolation and local repair of damaged associated installations.

The reconstruction program follows an internal investigation of the Aug. 13 incident, the results of which led to recommendations and implementation of measures designed to minimize risks of similar incidents in the future, Unipetrol said.

Recently adopted technological measures include installation of new valves in the propylene and ethylene-column safety systems as well as other units that conform to best available control technology standards.

In addition to adopting several organizational measures to increase safety that includes improved procedures for information transmission among operators, the company has developed emergency plans and procedures relating to a variety of potentially high-risk situations.

A project for separation of flammable inventory during an emergency also is now in place.

Unitpetrol said it expects the revamped steam cracker to return to its full production capacity sometime in late October, which is unchanged from a previous timeline revealed to investors in July (OGJ Online, July 28, 2016).

Staatsolie wraps Suriname refinery expansion

Robert Breisford

Downstream Technology Editor

State oil firm Staatsolie Maatschappij Suriname NV has completed and fully commissioned a 10-year project to more than double crude oil processing capacity at its Tout Lui Faut refining complex about 12 miles south of Suriname's capital city of Paramaribo (OGJ Online, Sept. 9, 2009).

Now equipped to process 15,000 b/d of Surinamese Saramacca crude compared with its previous 7,000-b/d processing capacity, the expanded re-

finery has reached production of more than 1 million bbl combined of premium diesel and gasoline, Staatsolie said.

The production milestone, which the Tout Lui Faut refinery achieved on Aug. 28, occurred over the course of the 8-month period since contractor Saipem SPA's formal handover of the completed expansion project to Staatsolie's management on Dec. 17, 2015, the company said.

Started in February 2012 and designed to help Suriname reduce its dependence on imported fuel products, the Tout Lui Faut expansion previously was due to be commissioned in October 2014 (OGJ Online, Apr. 11, 2014).

Estimated at a cost of \$991 million as of December 2015, the expansion project has faced a series of hurdles since its initial commissioning, which began in mid-2014, Staatsolie told investors in its annual report for 2015, released in late July.

While a large portion of the expanded refinery reached startup and resumed output of its original production slate late during first-quarter 2015, mechanical completion of a plant designed to produce premium diesel and gasoline did not occur until July 2015, delayed in part by an Apr. 30, 2015, construction incident that left one contract employee dead.

The expanded facility's steady production of gasoline and diesel, which was launched on the retail market in fourth-quarter 2015, again was hampered in December amid a series of power interruptions at the refinery as well as an isolated fire that broke out on Dec. 13 at a pipeline flange leading to the vacuum distillation unit (VDU), according to the company.

Following 10 days of scheduled maintenance in April to carry out work aimed at increasing reliability and stability of electricity supply to the refinery, production and exports of diesel and gasoline had steadied, with the company shipping its largest volume of diesel for export to SOL Energy Resources Inc. on May 11.

THE EDITOR'S PERSPECTIVE

Producer hostilities cloud prospects for oil-supply accord

by **Bob Tippee**, Editor

As major oil exporters discuss cutting production to defend crude prices, market watchers should study pilgrims in Mecca. At this year's Hajj, Sept. 9-14, there are no Iranians.

The Saudi and Iranian governments couldn't agree on immigration and security. They are two of three parties essential to coordination of crude oil supply. The other is Russia.

Already bitter relations between Sunni Saudi Arabia and Shiite Iran have worsened recently.

The immigration flap arose after Ali Khamenei, the Iranian supreme leader, said pilgrims from his country stampeded at last year's Hajj succumbed to "murder" born of inadequate security in the host country. He amplified the insult by questioning Saudi Arabia's adequacy as custodian of eminent mosques at Mecca and Medina.

Saudi Arabia's chief cleric responded by calling Iranian Shias Zoroastrians—fire worshippers.

Complicating sectarian hostility were reports that Russian warplanes in mid-August refueled at an Iranian air base during bombing missions against Islamic State targets in Syria. Since World War II, Iran had scorned foreign military presence.

Controversial even within Iran, the Russian landings highlighted recent improvement in relations between Tehran and Moscow.

That cannot please officials in Riyadh. They worry about Shiite control of a geographic crescent spanning Syria and Iraq and linking Iran with the Bekaa Valley of Lebanon, stronghold of Hezbollah proxies of the Islamic Republic.

Syrian President Bashar al-Assad is enlarging the crescent by forcing Sunni residents out of Damascus suburbs into northern Syria and replacing them with Shias from Iraq. Iran supplies some of his weaponry. Assad, of course, has longstanding Russian support.

Against this backdrop, Saudi and Russian officials agreed Sept. 4 to form a working group on oil production. Russian officials will attend an extraordinary meeting of the Organization of Petroleum Exporting Countries in Algeria Sept. 26-28 to discuss production restraint.

But with Riyadh and Tehran stymied on Hajj travel, and with Moscow ever cozier with Saudi antagonists, prospects for agreement on oil supply can be no better than even worse than usual.

(From the subscription area of www.ogj. com, posted on Sept. 9, 2016; author's e-mail: bobt@ogjonline.com)



Books, Books... So Many Books

Check out over **50,000** Books Related to the Energy Industry at PennEnergy.com

- Oil & Gas
- Power Systems
- · Renewable Energy
- Business Management
- Mechanical & Chemical Engineering



PennEnergy books www.PennEnergy.com



ARTICLES FOR DISTRIBUTION

Use published editorial content to validate your marketing initiatives.

Repurpose editorial content for distribution

- Electronic Reprints
- High-Quality Glossy Handouts
- Personalized Direct Mail Products
- · Cross Media Marketing
- Plaques & Framed Prints

For additional information, please contact Foster Printing Service, the official reprint provider for Oil & Gas Journal.

Call 866.879.9144 or sales@fosterprinting.com

FOSTER
PRINTING SERVICE

ADVERTISERS INDEX

COMPANY NAME	PAGE
Aramco Services Co. www.aramco.jobs/org	4
Ganoub El Wadi Holding Petroleum Company www.ganope.com	17
Linde AG, Engineering Division www.linde-engineering.com	7
Offshore West Africa www.offshorewestafrica.com	32
PennEnergy Books www.PennEnergybooks.com	26
PennEnergy Jobs www.PennEnergyJobs.com	26
Reprints pennwellreprints@fosterprinting.com	26
TDS - Technical Design Services www.tdsmn.com	15
Vericor Power Systems www.vericor.com	2

This index is provided as a service. The publisher does not assume any liability for errors or omission.

IMPORTS OF CRUDE AND PRODUCTS

	— Distri 9-2 2016	ets 1-4 — 8-26 2016	— Dis 9-2 2016	trict 5 — 8-26 2016 – 1,000 b/	9-2 2016 d ———	— Total US - 8-26 2016	9-4* 2015
Total motor gasoline	594 585 107 258 64 76 849	781 736 114 130 43 66 516	14 13 0 39 0 13 19	50 48 13 134 175 17 79	608 598 107 297 64 89 869	831 784 127 264 218 83 596	589 565 130 115 176 127 775
Total products	1,948	1,650	85	468	2,034	2,119	1,912
Total crude	5,860	7,278	1,209	1,639	7,069	8,917	7,458
Total imports	7,808	8,928	1,294	2,107	9,102	11,035	9,370

^{*}Revised.

EXPORTS OF CRUDE AND PRODUCTS

	211 letoT	
9-2-16	8-26-16 1,000 b/d	*9-4-15
655 102 968 234 503 1,103 3,565 501 4,066	549 225 1,049 229 644 1,582 4,278 698 4,976	419 133 1,223 414 505 1,001 3,695 477 4,172
5,037 (1,531) 6,568	6,060 (2,159) 8,219	5,199 (1,783) 6,982
	655 102 968 234 503 1,103 3,565 501 4,066	1,000 h/d — 655 549 102 225 968 1,049 234 229 503 644 1,103 1,582 3,565 4,278 501 698 4,066 4,976 5,037 6,060 (1,531) (2,159)

*Revised. Source: Oil & Gas Journal

Data available at PennEnergy Research Center.

Additional analysis of market trends is available through **OGJ Online**, Oil & Gas Journal's electronic information source, at http://www.ogj.com.



OGJ CRACK SPREAD 9-9-16* 9-11-15* Change % Change, %

SPOT PRICES Product value Brent crude Crack spread	58.48 47.70 10.77	61.32 47.89 13.43	(2.85) (4.64) (0.19) (0.39) (2.66) (19.79)
FUTURES MARKET PR	ICES		
One month			
Product value	58.98	61.09	(2.11) (3.45)
Light sweet crude	46.39	45.16	1 23 2 73
Crack spread	12.59	15.93	(3.34) (20.97)
Six month	12.33	13.33	(3.34) (20.97)
Product value	60.36	62.43	(2.06) (3.30)
Light sweet crude	49.00	48.36	0.64 1.31
Crack spread	11.37	14.07	(2.70) (19.19)
Orack Spread	11.07	17.07	(2.70) (13.13)

*Average for week ending. Source: Oil & Gas Journal Data available at PennEnergy Research Center.

CRUDE AND PRODUCT STOCKS

		Motor	gasoline —— Blending	Jet fuel,	Fuel	nils ————	Propane-
District -	Crude oil	Total	comp.	kerosine 1,000 bbl	Distillate	Residual	propylene
PADD 1 PADD 2 PADD 3 PADD 4 PADD 5	17,183 150,374 266,830 25,979 50,990	64,894 51,009 76,586 6,705 28,600	58,558 44,646 68,063 4,828 26,204	10,348 6,558 14,128 779 10,028	63,077 31,542 45,155 3,256 15,104	10,965 1,190 22,847 159 4,425	7,171 29,186 59,051 1 3,718
Sept. 2, 2016 Aug. 26, 2016 Sept. 4, 2015 ²	511,356 525,870 457,998	227,794 232,004 214,546	202,299 206,047 186,990	41,841 41,033 42,715	158,134 154,753 150,903	39,586 40,025 38,613	99,126 98,510 96,556

¹Includes PADD 5. ²Revised.

REFINERY REPORT—SEPT. 2, 2016

		NERY	Tatal		REFINERY OUTPUT	Г	
District	Gross inputs	ATIONS ——— Crude oil inputs OO b/d ————	Total motor gasoline	Jet fuel, kerosine	——— Fuel Distillate —— 1,000 b/d —	oils ——— Residual	Propane- propylene
PADD 1 PADD 2 PADD 3 PADD 4 PADD 5	1,145 3,872 8,939 625 2,698	1,155 3,867 8,745 618 2,545	3,276 2,622 2,278 316 1,686	81 259 903 34 522	341 1,127 2,715 205 644	52 53 184 12 89	149 435 954 192
Sept. 2, 2016	17,279 17,009 16,368	16,930 16,614 16,109	10,178 10,184 9,832	1,799 1,751 1,662	5,032 4,974 4,795	390 369 402	1,730 1,686 1,572
	18,436 Oper	able capacity	93.7 utilizati	ion rate			

¹Includes PADD 5. ²Revised. Source: US Energy Information Administration Data available at PennEnergy Research Center.

Source: US Energy Information Administration Data available at PennEnergy Research Center.

Source: US Energy Information Administration Data available at PennEnergy Research Center.

OGJ GASOLINE PRICES

	Price ex tax 9-7-16	Pump price* 9-7-16 ¢/gal	Pump price 9-9-15
(Approx. prices for self-se Atlanta	rvice unlead 159.3 165.7 162.7 157.1 151.3 171.3 179.6 194.3 146.9 164.9 188.3 167.4	led gasoline) 208.7 216.7 207.7 218.1 206.2 204.2 240.7 235.0 215.7 233.7 230.2 219.7	227.1 230.5 236.3 242.7 241.6 222.3 256.4 219.7 246.8 245.4 240.6 237.2
Chicago Cleveland Des Moines Detroit Indianapolis Kansas City Louisville Memphis Milwaukee Minn-St. Paul Oklahoma City Omaha St. Louis Tulsa PAD II avg	228.9 180.0 173.2 174.6 176.3 170.7 179.0 186.5 165.1 172.4 164.0 168.4 173.7 169.5 172.0	277.5 226.4 223.5 224.6 206.4 226.3 216.4 219.4 214.5 209.4 204.9 214.4 220.7	305.5 215.9 277.2 242.3 215.9 241.3 261.5 230.0 270.8 239.4 204.8 238.2 207.1 211.7 220.3 238.8
Albuquerque	155.5 167.1 165.3 163.9 162.6 165.3 161.0 163.0	192.8 206.3 203.7 202.3 202.8 203.8 199.4 201.6	244.7 212.7 213.4 218.6 220.8 216.5 219.5 220.9
Cheyenne Denver Salt Lake City PAD IV avg	175.0 187.5 181.5 181.3	217.4 227.9 229.4 224.9	263.3 274.3 278.4 272.0
Los Angeles	244.9 181.5 178.4 218.9 224.9 198.0 207.8	303.9 218.9 227.9 277.9 283.9 260.9 262.2	352.0 235.3 293.5 345.9 335.4 312.5 312.4
Week's avg	176.8 170.1 178.7 162.2 204.3	223.5 216.7 225.4 208.9 251.6	248.3 264.7 278.7

*Includes state and federal motor fuel taxes and state sales das. Local governments may impose additional taxes. Source: Oil & Gas Journal. Data available at PennEnergy Research Center.

	9-9-16	9-11-15
Alabama	2	3
Alaska	4	13
Arkansas	_	4
California	5	14
Land	5	13
Offshore	_	1
Colorado	19	32
Florida	_	_
Illinois	2	2
Indiana	_	_
Kansas	_	10
Kentucky	1	2
Louisiana	43	73
N. Land	16	30
S. Inland waters	5	. 4
S. Land	. 5	10
Offshore	17	29
Maryland	_	_
Michigan		_
Mississippi	4	3
Montana	_	1
Nebraska	_	2
New Mexico	28	48
New York	_	_
North Dakota	28	70
Ohio	14	18
Oklahoma	62	106
Pennsylvania	21	35
South Dakota		
Texas	245	366
Offshore	1	_
Inland waters	- 01	45
Dist. 1	21	45
Dist. 2	14	39
Dist. 3	4	20
Dist. 4	8	14
Dist. 5		5
Dist. 6	8	18
Dist. 7B	5 23	5 31
Dist. 7C	131	154
Dist. 8	151	17
Dist. 8A	13	3
Dist. 9 Dist. 10	10	15
	5	4
Utah West Virginia	10	17
Wyoming	13	24
Others ID-1, NV-1	2	1
Total US Total Canada	508 134	848 185
Grand total	642	1.033
US oil rigs	414	652
US gas rigs	92	196
Total US offshore	18	31
Total US cum. avg. YTD	485	1.070

Rotary rigs from spudding in to total depth. Definitions, see OGJ Sept. 18, 2006, p. 46. Source: Baker Hughes Inc. Data available at PennEnergy Research Center.

BAKER HUGHES RIG COUNT

Arkansas		1
California	5	14
Land	5	13
Offshore		1
Colorado	19	32
Florida	- 13	02
Ilinois	2	2
ndiana	۷	4
Kansas		10
Kentucky	1	2
_ouisiana	43	73
N. Land	16	30
S. Inland waters	5	4
S. Land	5	10
Offshore	17	29
Maryland	17	23
	_	_
Michigan	4	-3
Mississippi	4	1
Montana	_	2
Nebraska	28	48
New Mexico	20	40
New York		70
North Dakota	28	70
Ohio	14	18
Oklahoma	62	106
Pennsylvania	21	35
South Dakota		
Texas	245	366
Offshore	1	_
Inland waters		4.5
Dist. 1	21	45
Dist. 2	14	39
Dist. 3	4	20
Dist. 4	8	14
Dist. 5	4	. 5
Dist. 6	8	18
Dist. 7B	5	5
Dist. 7C	23	31
Dist. 8	131	154
Dist. 8A	15	17
Dist. 9	1	3
Dist. 10	10	15
Jtah	5	4
Nest Virginia	10	17
Nyoming	13	24
Others ID-1, NV-1	2	1
T-1-1110		-046
Total US Total Canada	508 134	848 185
	134	
Grand total	642	1,033
JS oil rigs	414	652
JS gas rigs	92	196
Total US offshore	18	31
Total US cum. avg. YTD	485	1,070
-		

REFINED PRODUCT PRICES

9-2-16	9-2-16
¢/gal	¢/gal
Spot market product prices	
Motor gasoline	No. 2 Distillate
(Conventional-regular)	Low sulfur diesel fuel
New York Harbor	New York Harbor
Motor gasoline (RBOB-regular) New York Harbor 145.70	Kerosine jet fuel Gulf Coast 127.80
No. 2 heating oil	Propane
New York Harbor 132.30	Mont Belvieu

Source: EIA Weekly Petroleum Status Report. Data available at PennEnergy Research Center.

IHS PETRODATA RIG COUNT

SFPT 9 2016

JLI I. J,				
	Total supply of rigs	Marketed supply of rigs	Marketed contracted	Marketed utilization rate (%)
US Gulf of				
Mexico	105	51	36	70.6
South				
America	52	45	38	84.4
Northwest				
Europe	109	87	62	71.3
West	00	50	0.7	F1.0
Africa	69	52	27	51.9
Middle	170	150	105	70.0
East Southeast	170	159	125	78.6
	95	80	42	52.5
Asia Worldwide	835	683	42 487	71.3
worldwide	033	003	407	/1.5

Source: IHS Petrodata Data available in PennEnergy Research Center

OGJ PRODUCTION REPORT

19-9-16 ²9-11-15 -16 ²9-— 1,000 b/d – (Crude oil and lease condensate) 27 428 572 346 626 129 1,393 18 68 77 418 1,192 75 427 19 3,743 101 22 235 45 306 Florida.. Illinois.. 5 21 95 Kansas Louisiana Michigan Mississippi Montana New Mexico..... North Dakota 1,030 Ohio.....Oklahoma..... 62 279 15 3,530 79 20 186 48 Pennsylvania.... Texas

8,405

9,367

¹OGJ estimate. ²Revised. Source: Oil & Gas Journal. Data available at PennEnergy Research Center.

US CRUDE PRICES

Total

	9-9-16 \$/bbl*
Alaska-North Slope 27°	37.05
Light Louisiana Śweet	41.25
Light Louisiana Śweet	36.75
California Buena Vista Hills 26°	47.59
Wyoming Sweet	42.13
East Texas Sweet	39 75
West Texas Sour 34°	37.25
West Texas Intermediate	42.25
Oklahoma Sweet	42.25
Texas Upper Gulf Coast	36.00
Michigan Sour	34 25
Kansas Common	41.50
North Dakota Sweet	33.75
*Current major refiner's posted prices except N. Slope lags 2	months

*Current major refiner's posted prices except N. Slope lags 2 months. 40° gravity crude unless differing gravity is shown. Source: Oil & Gas Journal. Data available at PennEnergy Research Center.

WORLD CRUDE PRICES

OPEC reference basket	Wkly. avg.	9-9-16	\$/bbl 43.73
		- Mo. avg	
		July-16	Aug16
OPEC reference basket		42.68	43.10
Arab light-Saudi Arabia		43.14	43.47
Basrah light-Iraq		41.37	42.01
Bonny light 37°-Nigeria		45.30	46.35
Es Sider-Libya		44.00	44.85
Girassol-Angola		45.09	46.06
Iran heavy-Iran		41.59	42.17
Kuwait export-Kuwait		41.37	41.88
Marine-Qatar		43.53	43.44
Merey-Venezuela		36.71	36.46
Minas 34°-Indonesia		41.84	41.26
Murban-UAE		46.54	46.25
Oriente-Ecuador		40.72	40.84
Saharan blend 44°-Algeria	l	45.30	46.35
Other crudes			
Fateh 32°-Dubai		42.64	43.58
Isthmus 33°-Mexico		45.07	44.22
Brent 38°-UK		45.00	45.85
Urals-Russia		43.76	44.06
Differentials			
WTI/Brent		(0.10)	(1.10)
Brent/Dubai		2.36	2.27

Source: OPEC Monthly Oil Market Report. Data available at PennEnergy Research Center

US NATURAL GAS STORAGE¹

	9-2-16	8-26-16 —— bcf —	9-2-15	Change, %
East	812 928 224 313 1,160 280 880	796 904 222 310 1,169 287 883	764 839 190 348 1,101 292 808	6.3 10.6 17.9 (10.1) 5.4 (4.1) 8.9
Total US	3,437 June-16	3,401 June-15	3,242 Change, %	6.0
Total US ² ······	3,196	2,656	20.3	

¹Working gas. ²At end of period. Source: Energy Information Administration Data available at PennEnergy Research Center.

BAKER HUGHES INTERNATIONAL RIG COUNT

Region	INTLIMATIONAL	MIG	UUUII		
Argentina	Region	Land	- Aug. 2016 - Off.	Total	Aug. 2015 Total
Argentina					
Canada 128 1 95 206 Chile 3 3 3 3 3 Colombia 8 — 8 3 3 3 3 3 3 3 3 3 1 1 4 1 4 1 4 1 1 2 3 6 1 1 2 3 5 763 1,488 83 Yenzuela 50 3 53 72	Argentina	65	_	65	
Canada 128 1 95 206 Chile 3 3 3 3 3 Colombia 8 — 8 3 3 3 3 3 2 6 41 1 4 4 14 Mexico 7 19 26 41 1 4 1 2 3 6 1 1 2 3 5 762 1 2	Bolivia	4	12	4	20
Colombia	Canada	128	13	95	206
Subtotal	Chile	3	_	3	3
Subtotal	Ecuador	å	_	° 4	30 14
Subtotal	Mexico	7	19	26	41
Subtotal	Trinidad	1		3	6
Subtotal	115	465	17	481	883
Brunel	Other	2		2	2
Brunel	Subtotal	743	55	763	1,408
Japan	ASIA-PACIFIC	2	2	6	15
Japan	Brunei	-	ĭ	1	1
Japan	China-offshore	70	26	26	25
Japan	Indonesia	16	37	113	25
Thailand	lanan	_	_	_	_
Thailand	Myanmar	_			1
Thailand	New Zealand	_	_	_	_
Thailand	Papua New Guinea Philippines	3	_	3	4
Vietnam	Taiwan	_	-	_	_
Other — — — — — — — — — — 194 220 AFRICA A ARFRICA — — — 56 — 56 — 58 — 4 4 8 20 — <td>Thailand Vietnam</td> <td>_1</td> <td>12 5</td> <td>13</td> <td>15 6</td>	Thailand Vietnam	_1	12 5	13	15 6
AFRICA Algeria 56 — 56 52 Angola — 4 4 8 Congo — 1 2 3 1 1 1 1 1 2 3 1 1 1 1 2 1 4 4 4 4 4 4 4 4 4 4 4 4 4 4 <td>Other</td> <td></td> <td></td> <td></td> <td></td>	Other				
Algeria 56 — 4 4 8 Congo — 1 <t< td=""><td>Subtotal</td><td>102</td><td>92</td><td>194</td><td>220</td></t<>	Subtotal	102	92	194	220
Subtotal		56	_	56	52
Subtotal	Angola	_		4	8
Subtotal	Congo	_	1	1	1
Subtotal	Kenya	10	_		12
Subtotal	Libya Nigeria		1 3	1	9
Subtotal	South Africa	_	_	_	Ĭ
Subtotal	Other				7
MIDDLE FAST					
Train	MIDDLE EAST				
Train	Abu Dhabi	28	21	49	38
Fraq. 38	F gvnt	19	8	27	41
Jordan	Iran	20	_	20	10
Oman 65 — 65 66 68 Pakistan 21 — 21 22 23 2 5 9 2 3 3 3 3 3 3 3 3 3 3 3 3 3 3 3 3 3 3 1 2 4 2 4 3 4 3 4 3 4 3 4 3 1 4 3 4 3 1 4 4 3 3 7 7 1 1 2 4 3	Jordan		_	_	_
Pakistan 21 — 21 23 2 5 9 3 2 5 9 9 3 2 5 9 9 120	Kuwait	47	_		46
Qatar 3 2 5 9 Saudi Arabia 107 17 124 120 Sudan — — — — Syria — — — — Cother 1 — 1 — Cother 1 — 1 — Subtotal 329 50 379 393 EUROPE 2 — 1 — — — Denmark — — — 4 —	Pakistan	21	=		23
Sudan. — 383 EUROPE — 1 1 — 1 1 — 1 — 1 — 4 <	Uatar	107	17	124	9
Syria — 3 33 33 — 3 1 — 4 — 1 7 1 </td <td>Sudan</td> <td></td> <td></td> <td>- 124</td> <td></td>	Sudan			- 124	
Other 1 — 1 Subtotal 329 50 379 393 EUROPE — — — 1 1 — 1 1 — 4 — 4 — 4 — 4 — 4 — 4 — 4 3 1 — 4 3 1 — 4 3 3 7 7 1 7 4 — 4 4 3 3 3 7 7 1 7 1 6 7 9 1 1 7 1 6 7 9 9 1 2 8 7 8 7 8 7 8 7 8 7 8 7 8 7 8 7 8 7 8 7 8 7 8 7 8 7 8 7 8 7 8 7 8 <td>Syria</td> <td>_</td> <td>_</td> <td>_</td> <td>_</td>	Syria	_	_	_	_
EUROPE Croatia 1 — 1 1 1 — 4 — — 4 — — 4 — 1 — 7 1 7 1 7 1 7 1 7 1 7 1 7 8 7 8 7 8 7 3 1 <td>Other</td> <td>1</td> <td>=</td> <td>1</td> <td>=</td>	Other	1	=	1	=
Croatia 1 — 1 1 Denmark — — — 4 France — — 3 1 Germany 3 — 3 1 Hungary 1 — 1 2 Italy 4 — 4 3 Netherlands — 3 3 3 7 Norway — 17 17 16 Poland 8 — 8 7 Romania 5 — 5 8 Iurkey 31 — 31 28 UK — 9 9 9 12 Other 5 9 14 20	Subtotal	329	50	379	393
France	Crnatia	1	_	1	1
Germany. 3 — 3 1 Hungary. 1 — 1 2 Italy. 4 — 4 3 Netherlands. — 3 3 7 Norway — 17 17 16 Poland. 8 — 8 7 Romania. 5 — 5 8 Turkey. 31 — 31 28 UK. — 9 9 12 Other 5 9 14 20	Denmark	_	_	_	4
	France		_		
	Hungary	1	_	į	2
	Italy	4	-3	4	3 7
	Norway	_	17	17	16
	Poland	8		8	7
	Turkey	31	_	31	28
	UK	_	9	9	12
Total					
	Total	1,302	246	1,513	2,226

Definitions, see OGJ Sept. 18, 2006, p. 42. Source: Baker Hughes Inc. Data available at PennEnergy Research Center.

MUSE, STANCIL & CO. **GASOLINE MARKETING MARGINS**

July 2016	Chicago*	Houston ——— ¢/ga	Los Angeles al	New York
Retail price	243.16	208.48	283.49	238.93
Taxes Wholesale price	52.91 158.26	38.40 149.47	58.33 183.19	48.65 150.80
Spot price	150.72	141.55	146.16	143.56
Retail margin	31.99	20.61	41.97	39.48
Wholesale margin	7.54	7.92	37.03	7.24
Gross marketing margin	39.53	28.53	79.00	46.72
June 2016	38.51	19.00	58.27	37.67
YTD avg.	34.93	17.93	73.33	38.66
2015 avg.	36.40	20.71	66.66	39.71
2014 avg.	33.12	25.36	45.25	39.64
2013 avg.	32.33	20.45	35.26	36.05

^{*}Effective December, 2013 retail margins for Chicago no longer include

PRODUCTION BY REGION

	Oil production			Gas production		
	Sept16 I	Oct16 n/d	change	Sept16	Oct16 cf/d	change
Bakken Eagle Ford Haynesville Marcellus Niobrara Permian Utica Total	942 1,027 45 37 369 1,977 69 4,466	914 981 45 36 361 1,999 69 4,405	(28) (46) ————————————————————————————————————	1,572 5,753 5,844 17,806 4,137 6,863 3,602 45,577	1,547 5,555 5,810 17,784 4,077 6,898 3,604 45,275	(25) (198) (34) (22) (60) 35 2 (302)

Source: US Energy Information Administration Data available in PennEnergy Research Center.

DRILLING PRODUCTIVITY REPORT

	New-well oil pr	New-well oil production per rig*		New-well gas production per rig*		
	Sept16 	Oct16 b/d	change	Sept16	Oct16 Acf/d	change
Bakken Eagle Ford Haynesville Marcellus Niobrara Permian Utica Nig-weighted avg.	875 1,153 31 69 982 539 353 595	896 1,170 31 69 1,004 543 361 605	21 17 — 22 4 8 10	1,189 3,335 5,723 11,583 3,097 992 7,849 2,804	1,228 3,382 5,803 11,733 3,172 909 7,951 2,715	39 47 80 150 75 7 102 (89)

*Drilling data through April, projected production through June.
Source: US Energy Information Administration. Data available in PennEnergy Research Center.

PROPANE **PRICES**

	June 2016	July 2016 ¢/g	June 2015 al	July 2015
Mont Belvieu	50.70	47.80	36.90	40.90

Source: EIA Weekly Petroleum Status Report Data available at PennEnergy Research Center.

MUSE, STANCIL & CO. REFINING MARGINS

, ,	US Gulf Coast	US East Coast	US Mid- west \$/bbl	US West Coast	North- west Europe	South- east Asia
Aug. 2016 Product revenues Feedstock costs	57.90 (44.78)	55.99 (48.15)	60.89 (42.73)	60.06 (42.41)	53.10 (46.97)	48.77 (44.47)
Gross margin Fixed costs Variable costs	13.12 (2.46) (1.05)	7.84 (3.42) (0.96)	18.16 (2.77) (0.89)	17.65 (3.23) (1.36)	6.13 (2.77) (1.35)	4.30 (2.16) (1.58)
Cash operating margin July 2016 YTD avg. 2015 avg. 2014 avg. 2013 avg.	9.61 7.39 9.53 11.27 8.50 7.42	3.46 2.66 3.28 5.52 3.99 2.22	14.50 10.92 11.01 17.58 19.43 24.96	13.06 13.61 13.74 22.42 15.04 15.85	2.01 1.75 2.90 5.99 3.05 3.15	0.56 1.41 1.31 4.35 2.17 1.97

Source: Muse, Stancil & Co. See OGJ, Jan. 15, 2001, p. 46 Data available at PennEnergy Research Center.

MUSE, STANCIL & CO. **FTHYLFNF MARGINS**

	Ethane	Propane — ¢/lb ethylene —	Naphtha
Aug. 2016 Product revenues Feedstock costs	37.05 (7.05)	60.13 (24.96)	73.09 (58.89)
Gross margin Fixed costs Variable costs	30.00 (6.81) (2.76)	35.17 (8.05) (3.14)	14.20 (9.10) (3.98)
Cash operating margin	20.43	23.98	1.12
July 2016 YTD avg. 2015 avg. 2014 avg. 2013 avg.	12.17 11.56 14.59 41.38 42.23	12.92 12.13 20.53 31.42 33.28	(6.73) (6.19) (7.40) (8.91) (17.24)

Source: Muse, Stancil & Co. See OGJ, Sept. 16, 2002, p. 46. Data available at PennEnergy Research Center.

MUSE, STANCIL & CO. US GAS PROCESSING MARGINS

Aug. 2016	Gulf Coast \$/I	Mid- continent Mcf ————
Gross revenue		
Gas	2.67	2.31
Liquids	0.50	1.28
Gas purchase cost	2.97	3.10
Operating costs	0.07	0.15
Cash operating margin	0.13	0.13
11.0010	0.15	0.44
July 2016	0.15	0.44
YTĎ avg.	0.17	0.48
2015 avg.	0.17	0.44
2014 avg.	0.46	1.28
2013 avg.	0.58	1.61
Breakeven producer payment,		
% of liquids	67%	70%

Source: Muse, Stancil & Co. See OGJ, May 21, 2001, p. 54. Data available at PennEnergy Research Center.

conventional grades
Source: Muse, Stancil & Co. See OGJ, Oct. 15, 2001, p. 46.
Data available at PennEnergy Research Center.
Note: Margins include ethanol blending in all markets.

The Oil & Gas Journal has a circulation of over 100,000 readers and has been the world's most widely read petroleum publication for over 100 years

PRODUCTS & EQUIPMENT

SURPLUS GAS PROCESSING/ REFINING EQUIPMENT

25 MMCFD x 1100 PSIG PROPAK
REFRIGERATION PLANT
28 TPD SELECTOX SULFUR
RECOVERY UNIT
1100 BPD LPG CONTACTOR x 7.5 GPM
CAUSTIC REGEN
NGL/LPG PLANTS:10 - 600 MMCFD
AMINE PLANTS:60 - 3300 GPM
SULFUR PLANTS:10 - 180 TPD
FRACTIONATION:1000 - 25,000 BPD
HELIUM RECOVERY: 75 & 80 MMCFD
NITROGEN REJECTION: 25 - 100 MMCFD
MANY OTHER REFINING/GAS

PROCESSING UNITS
We offer engineered surplus
equipment solutions.

Bexar Energy Holdings, Inc. Phone 210 342-7106/ Fax 210 223-0018 www.bexarenergy.com Email: info@bexarenergy.com

Employment Opportunities

For more information:



(985) 746-1722 Premier offshorecatering.com

GAS PROCESSING RECENTLY AVAILABLE:

20 MM/day Chapman Engineering Propane Refrigeration Plant

Complete with: EG System, 2-Refrigeration Compressors, Stabilization, 60,000 Gallon Product Storage

Regard Resources Co, Inc. For Details Please Contact Eric: Eric@regardresources.com (318) 393-1692 (318) 425-2533

For IMMEDATE SALE

(7) 95,000 Gallon 275 PSI (4) 95,000 Gallon 125 PSI

Propane & Butane Tanks Available

Gas Corporation of America

We Buy, Sell & Rent Natural Gas Plants gascorp@wf.net * www.gas-corp.com * 800-762-6015



FOR SALE Unused 7.5 MMSCFD Hydrogen Plant



Contact: Steve Rotenberg Louisiana Chemical Equipment Co. Stephenjr@LCEC.com (225) 923-3602





Hoisting | Pulling | Jacking | Rigging | Material Handling | Safety

rent safety.



Stop leaving things to chance and start renting your gear from the single largest organization devoted exclusively to the rental of hoisting and lifting equipment — Lifting Gear Hire.

At LGH, we promise to provide:

- √ Safe & Ready-To-Use Equipment
- √ A Fully Stocked Warehouse Near Your Job-Site
- √ Local Rental Representatives To Guide You
- √ A Variety of Equipment 50,000 + Pieces Available

Get a FREE quote, call us at (800) 878-7305.







Lifting Gear Hire

Lifting Equipment Rental Specialists

Call: (800) 878-7305 Web: www.lgh-usa.com/ogj Email: rentals@lgh-usa.com

- Employment? HIRE
- Services Offered? ACQUIRE
- Equipment/Products/Land? **SELL**


SEE RESULTS—Ask me how! GRACE JORDAN 713-963-6291 GraceJ@PennWell.com Twitter: @ogjmarket



The Oil & Gas Journal has a circulation of over 100,000 readers and has been the world's most widely read petroleum publication for over 100 years

EMPLOYMENT OPPORTUNITIES

Let's make a deal...



Are you selling equipment, land, or other assets?

List your business opportunity in *Oil & Gas Journal's* Market Connection, and reach +100,000 potential buyers.

To learn more, contact: GraceJ@PennWell.com • 713-963-6291

Offshore Catering Jobs Available

Offshore Experience Required Cooks

UTs (Housekeeper/Janitorial) Lead Stewards Bakers (Pastry Chefs)

How to Apply:

Online: www.essgulf.com Email: carrie.ivey@compass-usa.com

VALID TWIC CARD IS REQUIRED TO APPLY



Support Services Worldwide

MARKET CONNECTION WHERE THE INDUSTRY GOES TO CLASSIFY

www.ogj.com/market-connection.html

Sodexo IS HIRING Cooks, Bakers, Housekeeping & Janitorial workers

Full benefit package
Must be able to work any shift, day, night
and weekends, holidays during the hitch rotations
(i.e. 28/14, 21/7, 14/7).

TWIC Card Required!

Background check, substance screening,
physical exam also required

Please apply online www.sodexoremotesitesjobs.com EOE/AA/M/F/D/V

Expand Your Knowledge in Other Industry Areas


Our nontechnical series is tailored for energy industry professionals, especially those who lack technical training in an area, providing a basic understanding of the industry in a simple, easy-to-understand language.


Many topics to choose from, including:

- Basic petroleum
- Drilling
- Financial management
- Geology & exploration
- Natural gas
- Petrochemicals
- Petroleum production
- Petroleum refining
- Pipelines
- Well logging









Order Today! Visit our website for complete listings!

www.PennWellBooks.com / 1-800-752-9764 (toll free)





JOIN US IN LAGOS FOR THE PREMIER WEST AFRICAN OIL & GAS EVENT

www.offshorewestafrica.com

CALL FOR PAPERS NOW OPEN

SUBMIT YOUR ABSTRACT BY 30 SEPTEMBER 2016

Offshore West Africa Conference & Exhibition will return once again to The Eko Hotel & Suites, Lagos, Nigeria on 6-8 June 2017.

Over the past 20 years, Offshore West Africa has delivered the premier technical forum focused exclusively on West African offshore exploration and production, looking at ways to develop the vast potential that exists within the region.

Offshore West Africa still remains the leading source of information on new innovative technology and operating expertise, as well as providing solutions for this booming deepwater and subsea market.

The Advisory Board of Offshore West Africa is now accepting abstracts for the Offshore West Africa 2017 Conference. We invite you to submit an abstract for Offshore West Africa 2017 and share your knowledge, experience and solutions with industry colleagues from around the world. Please submit your 150 - 400 word abstract on one or more of the technical focus areas listed at www. offshorewestafrica.com by 30 September 2016.

For further information please visit: www.offshorewestafrica.com

Owned & Produced by:

Presented by:

Supporting Publication:









